

For many years Patlite has produced revolving warning lights and a variety of other dependable signal tower lights designed to enhance safety. Throughout our history we have contributed to people's security. Society is now faced with an ever growing volume of increasingly complex data whose management will require more advanced information systems.

We are moving from simple signals to comprehensive systems, from safety and security to information and communication. Patlite is contributing to a safer, more affluent society through the application of comprehensive and reliable information technology.

Product Capability Summary

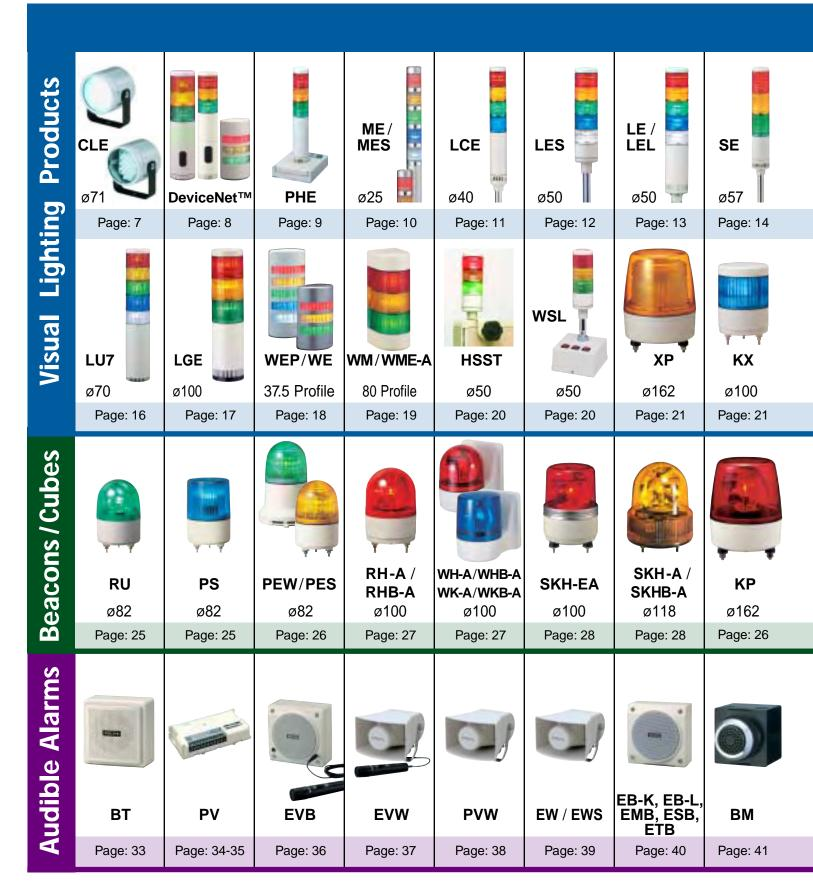
Explanation of Codes and Symbols Used in this Catalog

Code No.

| P (Index of Ingress Protection, defined by CEI/IEC 529) | - 🔲 | ("F" following Code No.: Protection against oil.) |
|---|-----|--|
| Protection against solid objects | | Protection against liquids |
| No protection. | 0 0 | No protection. |
| Protection against solid objects larger than ø 50mm. | 1 1 | Protection against vertical falling drops of water. |
| Protection against solid objects larger than ø 12mm. | 2 2 | Protection against dripping water when tilted up to 15°. |
| Protection against solid objects larger than ø 2.5mm. | 3 3 | Protection against spraying water. |
| Protection against solid objects larger than ø 1mm. | 4 4 | Protection against splashing water. |
| Protection against dust-limited ingress (dust-protected.) | 5 5 | Protection against water jets. |
| Total protection against dust (dust-tight.) | 6 6 | Protection against heavy seas. |
| | 7 | Protection against the effects of immersion. |
| | 8 | Protection against submersion. |

| Electronic Sound | Buzzer Sound: Easy to recognize but gentle on the ears. | AC Motor | Long-lasting brushless motor provides stable rotation. |
|----------------------|--|-------------------|--|
| Melody | Familiar and easily recognized. | Xenon | Use of Xenon bulb provides high visibility and minimizes bulb burn-out. |
| Dust- Proof | Highly sealed design that keeps dust and dirt out. | Open Collector | Open-collector compatible allows direct connection to a contactless PLC. |
| LED | Use of high-luminance LED makes bulb changes unnecessary. | Drip- Proof | Well-sealed housing keeps rain or other water out. Suitable for outdoor use. |
| Voice Synthesizer | Message conveyed audibly. Select a message from the message library. | Ø 40 Round | Indicates the size and shape of signal lights or revolving lights. |
| Alarm | Easy to hear but gentle on the ears. | Water Proof | Provides a level of protection up to and including direct water jets. |

Table of Contents





Page: 15

Dedicated to the design and development of visual and audible signaling technology, PATLITE offers the industry's most comprehensive selection of signal towers, cube towers, rotating warning lights, voice synthesizers and audible alarms used to indicate machine status!

Towers: Wiring **Diagrams** and **Dimensions**

Page: 22-23



KUS

₫70 Page: 29

KJS/KJSB

₫82

Page: 30



KJ/KJB

₫116

Page: 30 Page: 31

How to Order (Example)

W - RYGBC LME - 1 02 FB

Model Light] Style: 1: 1 Light

2: 2 Light 3: 3 Light 4: 4 Light 5: 5 Light FB:_ w: l Flashing Direct & Buzzer Mount

Rated Voltage: 01:12V DC 02: 24V (AC/)DC 12: 120V AC 23: 230-240V AC Color: R: Red Y: Yellow G:Green B: Blue C: Clear

(Top to Bottom)

See PATLITE's **Latest Products at**

www.patlite.com



BA/ BC

Page: 41



RT

Page: 42





Beacons & Cubes:

Wiring Diagrams

KJT

Page: 44

Audibles: Sound List Selection Charts

Page: 45

Optional Parts

Page: 46-47





PATLITE

The CLE Series Machine Vision Light— uses LEDs for illumination.





Machine Vision Light

CLE-24

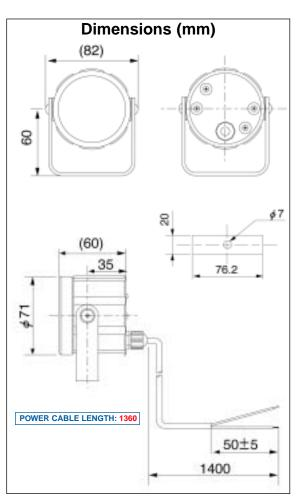
Standard Light

CLE-24N

Narrow Light

Specifications

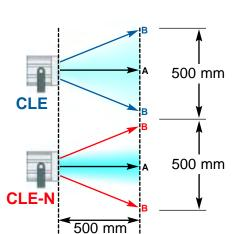
| MODEL | CLE-24 | CLE-24N |
|--|------------------------------|------------------------------|
| Spot Size | Wide Spot | Narrow Spot |
| Rated Voltage | 24V DC(Either Polarity) | 24V DC(Either Polarity) |
| Power Consumption | 3M | 3W |
| Light Source | 24 LEDs, White, | High Luminosity |
| Luminous Intensity © Optical Center | 20 Candela | 130 Candela |
| Installation | Any Direction | Any Direction |
| Operating Temp.Range | -24°C to +60°C (N | lo Condensation) |
| Protection Rating | IP65f | IP65f |
| Vibration | 19.6 m/sec ³ (2G) | 19.6 m/sec ³ (2G) |
| Mass | 0.3 kg | 0.3 kg |
| Glass Surface | Frosted | Clear |
| Recommended Fuse | 1A, 125V | 1A, 125V |






ø71mm

- Designed for the machine tool, process, inspection, and image processing industries.
- Superior brightness with high intensity LEDs.
- Low power consumption, low noise, and low heat.
- Anodized aluminum body that is rust, corrosion & oil-proof.
- Lens made of reinforced shock resistant glass for lasting lens transparency.
- Lens glass is frosted for CLE-24, and is clear for CLE-24N.
- Long life and high reliability even in harsh environments.
- Meets IP-65f.







Device Net™

3 Signal Towers

LE-D3 / LE-E3

50mm Diameter

WEP-D3 / WEP-E3

37.5mm Profile

LHE-D3 / LHE-E3

70mm Diameter

DeviceNet™ Type:

| Style | Series | Mounting | W/O Alarm | W/Alarm |
|-------------|------------------------|----------------------------------|--------------------------------------|--|
| 3 Lights | LE LE LHE WEP | Direct Pole Direct Wall | LE-D3W LE-D3P LHE-D3 WEP-D3 | LE-D3BW LE-D3BP LHE-D3B WEP-D3B |



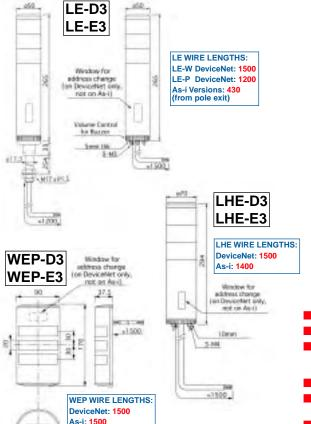
Other configurations available.

As-i Type:

| Style | Series | Mounting | W/O Alarm | W/Alarm | Power Supply |
|-------------|------------------------|----------------------------------|--------------------------------------|--|--|
| 3 Lights | LE LE LHE WEP | Direct Pole Direct Wall | LE-E3W LE-E3P LHE-E3 WEP-E3 | LE-E3BW LE-E3BP LHE-E3B WEP-E3B | Auxiliary Auxiliary Auxiliary Auxiliary |

Other configurations available.

Dimensions (mm)



3 Signal Towers available with DeviceNet™ or As-i

If your control bus is a DeviceNet[™] or As-i system, Patlite has three signal tower choices for you. This low cost industrial network solution is rapidly growing in popularity. DeviceNet[™] or As-i can give you the connectivity to eliminate expensive wiring while providing device-level diagnostics and control. Our DeviceNet[™] and As-i series will improve machine/operator communication and increase production. These high quality LED status indicators feature bright and long lasting LEDs, as well as a modern, aesthetic design. All models have an audible alarm option. LE and LHE have pole mount capability.

"Versatile" LE-D3

LE-E3



ø50mm



- Long lasting LEDs.
- 50mm diameter.
- LED modules are interchangeable and stackable after purchase.
- Optional buzzer.
- Colors: red, yellow, blue, green & clear.
- IP-23 rated.

"Wall Mount" WEP-D3 WEP-E3



37.5mm profile

- Mountable on wall or ceiling.
- Unique 37.5mm profile.
- Super bright LEDs.
- Optional buzzer.
- Colors: red, yellow, blue, green & clear
- IP-23 rated.

"Wide Body" LHE-D3 LHE-E3



- LEDs consume less power.
 - 70mm diameter.
- Optional buzzer.
- LED modules are interchangeable and stackable after purchase.
- Colors: red, yellow, green, blue & clear.
- IP-23 rated.

Signal Towers



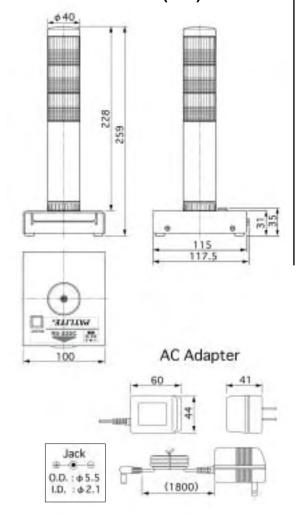
PHE

PC Controlled Light PHE-3FB

Specifications

| Voltage | 24V DC (AC Adapter included) | | |
|--------------------------------|-----------------------------------|--|--|
| Power Consumption (Max.) | Approx. 6.5W | | |
| Input Interface | RS-232C (or USB with converter) | | |
| Weight | PHE-3FB: 580g AC Adapter: 160g | | |

Dimensions (mm)




The PHE-3FB

PC-controlled Signal Tower Light—

The PHE-3FB is controlled through the RS232C port on your personal computer.

Application examples:

- ✓ To supervise your personal computer, server and/or workstation.
- ✓ To indicate the status of a process.
- ✓ RFID applications.





- **Easy** to program.
- Connect with RS232C cable directly to your PC, or by USB with converter.
- Two selectable single-tone, intermittent alarms with adjustable volume to 85dB (at 1m).
- Light has continuous and flashing options.
- A reset switch can resume the system to the original status.
- Light uses Patlite's unique Double Reflection LED system to create full and brilliant color.
- To see the Control Protocols, go to www.patlite.com.
- RS232C straight-through cable required.
- Comes with standard light configuration: red/yellow/green.





Aluminum Body Open-Collector NPN only



PATLITE



Super Slim Size

MES-T

40mm Body Size

ME-T

200mm Body Size

If longer pole is required, 500mm body size available by special order only.

| STYLE | MODEL | RATED VOLTAGE | WATTAGE |
|------------|-------------------|------------------|---------|
| 1 LIGHT | ME / MES -102T | 24V DC | 0.6W |
| 2 LIGHT | ME / MES -202T | 24V DC | 1.2W |
| 3 LIGHT | ME / MES -302T | 24V DG | 1.7W |
| 4 LIGHT | ME / MES -402T | 24V DC | 2.2W |
| 5 LIGHT | ME / MES -502T | 24V DC | 2.7W |

12V DC version available by special order.



* Requires SZ-903 Adapter

NOTE: See pages 22 & 23 for wiring and dimensions.

ME Series Super Slim Indicating Light—

The ME Series are direct mounted, super slim lights with rust free aluminum bodies.



ø25mm

- Colors available: red, yellow, green, blue, and clear.
- Lenses are clear (no color) until power supplied.
- Rust & corrosion proof anodized aluminum tower body.
- Can be mounted on a flat surface with a single hole.
- IP-54 rating, and NPN open collector compatible.
- PNP open collector version is available by special order (minimum 5 pieces per order).
- Standard body size: 200mm ME. Shorter body size: 40mm MES.
- Includes lock nut and chase nipple.
- LED modules are interchangeable and stackable after purchase (up to 5 LED modules).



IP-65* IP-54*

85 dB/m Electronic Alarms: 2 Open-Collector



PATLITE



LCE Series Indicating Light—

The LCE Series offers the latest in LED technology. Versatile and energy efficient.

Pole Mount

LCE(-T)

Continuous Light

LCE-(T)FB

Continuous and Flashing Light with Audible Alarms

Direct Mount

LCE-(T)W

Continuous Light

LCE-(T)FBW Continuous and Flashing Light with Audible Alarms

| 81 | VLE | MODEL | VOLTAGE | WATTAGE | |
|--------------|--------------|------------------|-------------------|---------|--|
| | Direct Mount | LCE-102TW / TFBW | SWY AD/DO | 1.7W | |
| 1 % | Poin Mount | LCE-102T / TFB | SAL MOTOR | 1-037 | |
| DOM: | Direct Mount | LCE-1M2W / FBW | 90 to 290V AC | 1.8W | |
| | - Pole Mount | LCE-1M2 / PB | 80 ID E307 NO | 1-011 | |
| 700 | Devet Mount | LCE-202TW / TFBW | DAY AD/DC | 2.4W | |
| 2 | Folk Mount | LOE-202T J TEB | ANT HUIDE | 2,490 | |
| LIGHT | Direct Mount | LCE-2M2W / FBW | 90 to 250V AC | 2.8W | |
| Fole Mount | Fole Mount | LCE-2M2 / FB | 00 to 2504 MG | | |
| Direct Mount | Direct Mount | LCE-302TW / TFBW | 24V AD/DC | 3.0W | |
| 4 | Pole Moutt | LCE-302T / TFB | AND HOUSE | | |
| LIGHT | Direct Mount | LCE-3M2W / FBW | 00 to 250V AC | 3.2W | |
| | Pole Mouri | LCE-3M2 / FB | | | |
| | Direct Mount | LCE-402TW / TFBW | 24V AC/DC | 3.00 | |
| Lucia Com | Pine Mount | LCE-402T / TFB | *** | 2010 | |
| DIGHT | Dieset Mount | LCE-4M2W / FBW | DO to 250V AC | 3.000 | |
| | Pole Mauri | LCE-4M2 / FB | Sec on Kinds Prod | 20.000 | |
| 5 Pateri | | LCE-508TW / TFBW | 24V AC/DC | 4.2W | |
| | Prior Mount | LCE-502T / TFB | ant motors | | |
| | Direct Wourt | LCE-5M2W / FBW | 90 to 250V AC | 4.476 | |
| Poir Mount. | | LCE-SM2 / FB | | | |



* Requires SZ-903 Adapter

NOTE: See pages 22 & 23 for wiring and dimensions.



- Colors available: red, yellow, green, blue, and clear.
- *LCE & LCE-FB/FBW types: IP-54. LCE-W: IP-65.
- Super high intensity LEDs and low operating costs, low power consumption & maintenance free.
- FB types: Two selectable single-tone, intermittent alarms with adjustable volume to 85dB (at 1m).
- Pole mount types include 300mm steel pole and mounting bracket (SZ-012) with nuts and washers.
- NPN or PNP open collector compatible (24V type), and NPN open collector compatible (90-250V type).
- Free-voltage style available, 90 to 250V AC.
- LED modules are interchangeable and stackable after purchase (up to 5 LED modules).









PATLITE



Pole Mount

LES-A

Continuous Light

Direct Mount

LES-AW

Continuous Light

| BTYLE | | BTYLE MODEL | | WATTAGE |
|--|--------------|-------------|-----------|---------|
| 1 | Direct Mount | LEB-102AW | 24V AC/DC | 0.6W |
| LIGHT | Polo Moure | LES-102A | 247 ACIDG | |
| 2 | Direct Mount | LES-202AW | 24V AC/DC | 1.2W |
| LIGHT Fole Mount | LES-POZA | X44 WOUND | 0.276 | |
| 3 | Direct Mount | LES-302AW | 24V AC/DC | 1.7W |
| DBHT | Pole Veurt | LES-302A | | |
| 4 | Direct Moure | LES-402AW | 24V AC/DC | 2.2W |
| LIGHT Pole Wount | LES-402A | 244 90100 | 2.214 | |
| Committee of the Commit | Bred Mount | LES-502AW | 24V AC/DC | 2.76 |
| | Pote Maurit | LEB-502A | SAA WOLDO | 2.19 |

Note:

- LED modules cannot be added after purchase.
- Bottom LED module cannot be removed or interchanged.

(Consult with factory if other combinations are required)



*Requires SZ-903 adapter

NOTE: See pages 22 & 23 for wiring and dimensions.

LES Series Indicating Light—

The LES Series is a quality, cost saving, LED signal tower with prices below incandescent.



ø50mm

- Colors available: red, yellow, green, blue, and clear.
- *Meets IP-54 (Sealant required for mounting pole and bracket).
- Features high intensity LEDs, offering low costs, low power consumption and maintenance free.
- Lenses are made of acrylic resin.
- NPN or PNP open collector compatible.
- Units are shipped completely pre-wired and pre-assembled.
- Pole mount type includes 300mm steel pole and mounting bracket (SZ-012) with nuts and washers.

PATLITE



Pole Mount

LE-P

Continuous Light

LE-FBP

Continuous and Flashing Light with Audible Alarms

Direct Mount

LEL-W

Continuous Light

LEL-FBW Continuous and Flashing Light with Audible Alarms

DIRECT MOUNT TYPE STYLE MODEL WOLTAGE DIXTIAGE LEL-101W / PEW LIW TEV AD/DO LCL-102W / FEW DAY AD/DO 1.09 LIGHT LELYCOM / Film 120V AC 5.7W LEL-PRIM I FEW IZV AD/DO 1.7W LEL-2028 / FBIII SILA VOCADO 2.7W LIGHT LEL-212W / FEW 120V AC 6.7W LEL-30YW (FRW TEV AD/DO 2.5W LEL-302W / FBW 20V AC/DO 2.7W LIGHT LEL-BIZW / FOW URBY AD 7.5W LEL-40TW / FBW 1FV AC/DO 2.7W LEL-402W / PBW 24V AD/DO D.DW LIGHT LEL-(12) / FRIS 120V AC 8.3W LEL-SOW I FOW 12V AC/00 3.ZW LEL-SOZW / FBW BAY AD/DO 3.7W LEListam / FRM 12TY AC

POLE MOUNT TYPE

| STYLE | MODEL | WOLTAGE. | WATTAGE |
|-------|----------------|-----------|---------|
| 1. | LE-101P / FBP | 18V AD/DO | 1.1W |
| HIGHT | LE-102P / PEP | DECAME | 1.6W |
| -1 | LE-201P / FEP | 12V AQ/DC | 1.7W |
| HIGHT | 1E-202P / FBP | SANAGGC | 2.2W |
| - 2 | LE-QUIP (FBP | 12V AG/00 | 3.2W |
| LIGHT | LESCOP / FBP | 24V AC/DC | 2.7W |
| 4 | LE-401F / FBP | 12V AG/DG | £.7W |
| HBHT | LE-409 P / FBP | SAV-AC/DC | 3.2W |
| 1 | LE-SOIP / FBP | 12V AG/00 | 5.2W |
| LIGHT | LE-502 P / FBP | 24V AG/00 | 9.7W |



Optional custom poles up to 1000mm available (SL-1000mm) *Requires SZ-903 adapter

LE Series Indicating Light—

The LE Series can mount up to five colors, and has an improved alarm and LED system.



ø50mm

- Colors available: red, yellow, green, blue, and clear.
- *IP Rating: Direct Mount IP-54, Pole Mount IP-23.
- LED modules are interchangeable and stackable after purchase (up to 5 LED modules).
- FB type: Two selectable single-tone, intermittent alarms with adjustable volume to 85dB (at 1m).
- LE-P: Includes 300mm steel pole with nuts and washers (optional brackets available).
- 12V version is only available by special order.
- NPN or PNP open collector compatible for 24V, NPN for 120V.
- See page 8 for DeviceNet[™] or As-i versions.





dB/m

Electronic Alarms:





PATLITE



Pole Mount

SE-T

Continuous Light

Continuous and Flashing Light SEFB-T with Audible Alarms

| STYLE | MODEL | PATED VOLTAGE | WAFTAGE |
|------------|-----------------|---------------|---------|
| i | 8E/8EFB :102T | 24VAG/DG | 1.5W |
| JIGHT | SE / SEF9 -112† | 120V AC | 3.0W |
| 2 | SE / SEFB -2021 | 24V AC/DC | 2.5W |
| LIGHT | SE / SEFB -212T | 120V AC | 5.0W |
| a | SE / SEFB -302T | SAVAC/DC | 3.5W |
| THE | SE/SEPB-012T | 120V AC | 6.5W |
| * | SE / SEFB -402T | 24V AC/DC | 4.5W |
| LIGHT | SE / SEFB -412T | 120V AC | 7.5W |
| s LIGHT | SE / SEFB -5021 | 24V AG/DC | 1.5W |
| | SE / SEFB -512T | 120V AC | a.sw |

220V AC version available by special order only.



NOTE: See pages 22 & 23 for wiring and dimensions.

SE-T Series Indicating Light—

The SE-T Series LED Signal Tower is brighter than ever!



- and clear.
- IP Rating: IP-54.
- LED modules are interchangeable and stackable after purchase (up to 5 LED modules).
- FB type: Two selectable single-tone, intermittent alarms with adjustable volume to 90dB (at 1m).
- NPN or PNP open collector compatible (24V type), and NPN open collector compatible (120/220V type).
- The units are shipped completely pre-wired and pre-assembled.
- Includes 300mm steel pole and mounting bracket (SZ-013) with nuts and washers.



IP-65* IP-54*

90 dB/m Electronic Alarms:

Open-Collector Assembled Pre-Wired

Pole Mount

LME-T

Continuous Light

LME-TFB

Continuous and Flashing **Light with Audible Alarms**

Direct Mount

LME-TW

Continuous Light

Continuous and Flashing LME-TFBW **Light with Audible Alarms**

| STY | E | MODEL. | VOLTABLE | WATTAGE |
|-------|-----------------|------------------|-----------|---------|
| | Direct | LME-102TW / TFEW | 24V AC/DG | 2.2W |
| 2.1 | Mount | LME-112TW / TFBW | 120V ACI | 35.1WF |
| DIGHT | Pole | DME-102T / TFB | 24V AO/DO | 2.2W |
| | Mount | LME-112T / TFB | 120V AC | 5:1W |
| | Direct | LME-202TW / TFBW | 24V AC/DC | 2.4W |
| 2 | Mount. | LME-212TW / TFBW | 120V AC | 7.5W |
| | Pole | LME-202T / TFB | 24V AC/DC | 3.4W |
| | Mount | LME-212T / TFB | 120V AC | T:1W |
| | Direct Mount | LME-302TW / TFBW | 24V AC/DC | 3.8W |
| 2 | | LME-312TW / TFBW | 120V AC | 7.9W |
| LIGHT | Pole | LNE-5021 / 178 | 24V AC/DC | 3,8W |
| | Mount | LME-012T / TFB | 120V AC | 7.9W |
| | Direct | LME-402TW / TFBW | 24V AC/DC | 4.2W |
| 4 | Mount | LME-412TW / TERM | 120V AC | 8.7W |
| LIGHT | Pote | LME-402T / TFE | 24V AC/DC | 4.ZW |
| | Mount | LME-412T / TPIS | 120V ACI | 0.7% |
| | Direct | LME-SOZTW/TPSW | 24V AC/DC | 4,570 |
| 5 | Mount | LME-612TW / TFBW | 120V AG | 9.5W |
| LIGHT | Pole | LME-SOUT / TFB | 24V AC/DC | 4.6W |
| | Mount | LME-6121 / TPB | 120V AC | 9.599 |

LME Series Indicating Light—

The LME Series provides the latest in LED technology.

LED Type Light CE c Lus





ø60mm

- Colors available: red, yellow, green, blue, and clear.
- *IP Rating: IP-65 / (FB Type: IP-54).
- LED modules are interchangeable and stackable after purchase, up to 5 LED modules (New shaft purchase is required).
- FB type: Two selectable single-tone, intermittent alarms with adjustable volume to 90dB (at 1m).
- Pole mount version comes with 300mm aluminum pole and plastic topmount bracket.
- NPN or PNP open collector (24V type), and NPN open collector (120V type).





Mount



NOTE: See pages 22 & 23 for wiring and dimensions.

LME-

Pole Mount

LME-T-0

Continuous Light

LME-TFB-Q

Continuous and Flashing Light with Audible Alarms

Direct Mount

LME-TW-0

Continuous Light

LME-TFBW-Q Continuous and Flashing Light with Audible Alarms

NOTE: See pages 22 & 23 for wiring and dimensions.

The LME-Q Series — Four colors in a single stack







- 3 color combinations available: Q1: Red/Yellow/Green/Blue Q2: Red/Yellow/Green/Clear Q4:Yellow/Green/Blue/Clear
- Most features are the same as the LME series (see above).

| 817 | LE | FB | MODEL | VOLTAGE. | WATTAGE | |
|-------|----------------|-------|-------------------------|-----------|---------|--|
| ower | | WIG | LME-102TW-Q1 (2 or 4) | 24V DC | 2.2W | |
| | MODAT | WITE | LME-102TFBW-D1 (2 or 4) | 244.00 | 4.617 | |
| 1 /50 | POLE | yen: | LME-102T-Q1 (2 of 4) | 34V DC | 2.2W | |
| | WOUNTY | WITE | LME-102TFB-Q1 (2 or 4) | | | |
| DONT | march | WID. | LME-112TW-Q1 (2 or 4) | 1269 AC | to what | |
| MOUR | | INTH | LME-112TFBW-Q1 (2 or 4) | 1500 MG | 5,147 | |
| | Post | with. | LME-112T-Q1 (2 or 4) | Anne Art | 5.1W | |
| | POSS MEXANT | METH | LME-112TFB-Q1 (2 or 4) | HERVE PAL | | |







IP-65

dB/m

Electronic Alarms:

Vibration Resistant

Open-Collector



Direct Mount

LU7

Continuous Light

LU7-FB

Continuous and Flashing Light with Audible Alarms

How to Order:

| Base Module (including cap) | | | |
|-----------------------------|---------------|----------------|--|
| Model | Rated Voltage | Alarm / Flash | |
| LU7-02 | 24V DC | _ | |
| LU7-02FB | 24V DC | 2 Alarms/Flash | |
| LU7-M2 | 90~250V AC | _ | |
| LU7-M2FB | 90~250V AC | 2 Alarms/Flash | |

| LED Module | | |
|------------|--------|--|
| Model | Color | |
| LU7-E-R | Red | |
| LU7-E-Y | Yellow | |
| LU7-E-G | Green | |
| LU7-E-B | Blue | |
| LU7-E-C | Clear | |

Terminal Wiring Chart

| Terminal | Corresponding | Ref: Wiring Diag | grams (Page 22) |
|----------|----------------------|------------------|-------------------|
| Number | Unit or Operation | Diagrams 1 & 2 | Diagram 3 |
| CN2-1 | Red LED Unit | Light Wire 1 | Light Wire 1 |
| CN2-2 | Yellow LED Unit | Light Wire 2 | Light Wire 2 |
| CN2-3 | Green LED Unit | Light Wire 3 | Light Wire 3 |
| CN2-4 | Blue LED Unit | Light Wire 4 | Light Wire 4 |
| CN2-5 | Clear LED Unit | Light Wire 5 | Light Wire 5 |
| CN2-6 | Continuous Alarm | Alarm 1 | Alarm 1 |
| CN2-7 | Intermittent Alarm | Alarm 2 | Alarm 2 |
| CN2-8 | Power Supply | Power 1 | Continuous Common |
| CN2-9 | Flashing Common | Flashing Common | Flashing Common |
| CN2-10 | Power Supply | Power 2 | N / A |
| CN4-1 | High Voltage Supply | N / A | Power 1 |
| CN4-2 | High Voltage Supply | N/A | Power 2 |
| CN5 | Earth Ground | N/A | Earth Ground |

Wire Sizes: CN2-(1-10): AWG 26-20, UL1007, UL1430 CN4-1, CN4-2: AWG 18-16, UL1015

CN5: AWG 18-14, UL1015

LU7 Series

Modular System Indicating Light—

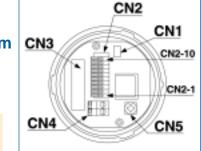
is perfect for OEMs that offer different multi-stack versions in their machine design.



Assembly Required

- **Ø70mm** No tools required to assemble.
 - Easy wiring with spring loaded terminal block.
 - NPN or PNP open collector compatible (24V type), and NPN open collector compatible (90-250V type).
 - Available in 24V DC and Free-Voltage, 90 to 250V AC.
 - FB type: Two selectable single-tone alarms, one intermittent and one continuous, with adjustable volume to 90dB (at 1m), and light has 60 flashes per minute.
 - Pole mount options available: SZ-50L, SZ-50T (see pages 46-47).
 - Once mounted on a machine, the tower can easily be removed from the terminal base for shipping, and re-installed without tools.

Terminal Diagram



NOTE: See page 23 for dimensions.



IP-54*

85 dB/m Electronic Alarm Modular

Open-Collector 24V DC Only

PATLITE



Light Modules

LGEM



Power Units

LGEBC

Continuous Light

LGEBC-FB

Continuous and Flashing Light with Audible Alarm

Shaft Assembly

LGSHAFT

LIGHT-MODULE

| LIGHT | COLOR | HATED VOLTAGE | WATTAGE |
|-----------|--------|------------------|---------|
| LGEM-24-R | RED | | |
| LOEM-24-Y | YELLOW | | |
| LGEM-24-G | GREEN | B4V AC/DC | 2W |
| LGEM-24-B | BLUE | | |
| LGEM-24-C | CLEAR | | |

POWER UNIT

| FOWER 0 | 1411 | | |
|---------------|------------------|--|--|
| POWER UNIT | RATED VOLTAGE | TYPE OPERATION | |
| LGEBC-120 | 125V AC | Continuous | |
| LGEBC-24 | 24V AG/DC | Continuous | |
| LOEBC-120FB | 120V AC | Continuous / Flashing with Audible Alarm option | |
| LGEBC-24FB | 24V AC/DC | Continuous / Flashing with Audible Alarm option | |

SHAFT ASSEMBLY

| PART NO. | LIGHT-MODULES PER BASE UNIT |
|-----------|-----------------------------|
| LGSHAFT-1 | 1 |
| LOSHAFT-2 | 2 |
| LGSHAFT-9 | 3 |
| LGSHAFT-6 | 4 |


NOTE: See pages 22 & 23 for wiring and dimensions.

LGE Series Large Indicating Light—

The LGE Series is suitable for larger machines. Increased visibility at great distances with a modular design.

LED Type Light





Assembly Required

ø100mm

- Colors available: red, yellow, green, blue, and clear (Blue and Clear LEDs are at a premium).
- *Meets IP-54 (Sealant required for wire entry hole and mounting area).
- Units are stackable up to 4 lights (New shaft purchase is required).
- Large diameter signal tower is visible from great distances, with lens dimensions: 100mm x 50mm.
- Available with flashing and an audible alarm of 85dB (at 1m).
- NPN or PNP open collector compatible (24V DC only).

How to Order (Example)

Three LED lights (Red, Yellow, Green) with flashing at input voltage of 120V AC:

- 1. Power Unit: LGEBC-120FB x 1 pc 2. Light Module: LGEM24-R x 1 pc
- LGEM24-Y x 1 pc LGEM24-G x 1 pc 3. Shaft Assembly: LGSHAFT-3 x 1 pc

Note: LGEBC contains a transformer that steps down the input voltage to 24V DC.



IP-65* IP-54* 90 dB/m

Electronic Alarms: 2 Open-Collector 24V



PATLITE



Wall Mount

WE-T

Continuous Light

WE-TFB

Continuous and Flashing Light with Audible Alarms

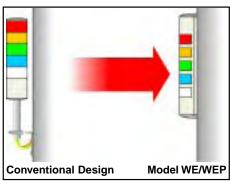
WEP-T

Continuous Light

WEP-TFB Continuous and Flashing Light with Audible Alarms

| STYLE | NOOE. | PATED VOLTAGE | MATTAGE |
|--------|-----------------------|------------------|---------|
| | WE / WEP-302T-RYG | | |
| | WE / WEP-300T-RYB | DOLDA VING | 3.7 W |
| 3 | WE / WEP-302T-RYC | 1 | |
| LIGHT | WE / WEP-300TFB-RYG | | |
| | WE / WEP-302TFB-RYB | DAY YOUR | 2.7 W |
| | WE / WEP-302TFB-RYC | | |
| | WE I WEP-102T-RYGB | n Total | 20 W |
| | WE I WEP-402T-RYGC | DAY AD/DD | |
| 4 | WE / WEP-402T-CYGB | | |
| UGHT | WE / WEP-402TFB-RYOB | 1000 | |
| | WE / WEP-4027FS-RYGC | DAY AC/DC | 3.2 W |
| | WE / WEP-400TFB-CYGB | | |
| LUGHT | WE/WEP-SOZT-RYGBC | 24V AC/DD | 27.W |
| p-man: | WE / WEP-SCOTTS-RYGBO | DOVDA VMS | 1.7 W |

FB type: 60 flashes / minute.





IP-65 construction is safe for wash-down environments.

WE Series Wall mounted Indicator—

The WE Series are Ultra-Slim Signal Lights that offer seamless integration with equipment.

LED Type Light CE c Sus



37.5mm Profile

- Colors available: red, yellow, green, blue, and clear.
- *IP Rating: IP-65/FB type: IP-54 (FB type must be installed with alarm opening downward).
- FB type: Two selectable single-tone, intermittent alarms with volume 90dB (at 1m).
- Mounting: Vertical or Horizontal positions.
- NPN or PNP open collector compatible.
- See page 8 for DeviceNet[™] and As-i versions.

NOTE: See pages 22 & 23 for wiring and dimensions.

Signal Towers

80 dB/m 1 Alarm: WM-T 2 Alarms: WME-A Open-Collector 24V DC Only

Pre-Assembled Pre-Wired

PATLITE WM

LED Type

WME-A

Continuous Light

WME-AFB

Continuous and Flashing Light with Audible Alarms

Bulb Type

WM-T

Continuous Light

WM-TFB

Continuous and Flashing Light with Audible Alarm

LED Type:

| STYLE | MODEL | VOLTAGE | MATTAGE |
|-------|--------------------------|------------|---------------------|
| 2 | WHE GOS A TWINE GOS AFR | SAN YOUR | See Note Below* |
| LIGHT | WME-DM2A / WME-DM2AFB | 90-250V AC | See Note Below* |
| a | WME-302A /WME-302AFB | PAY AGIDG | See Note Below* |
| HELL | WWE-SM2A/WWE-SM2AFB | 90-28EV AC | See Note Below* |
| 4 | WWE-402A I WWE-402APE | DAY AGOD | See Note Selon* |
| LIGHT | WWE-MIZATWINE-MIZAFS | NO-DEEN NO | See Note Reform |
| ā | WWE-502 A / WWE-502 AFTS | 84V ADIDO | See Note Below* |
| LIGHT | WHE SMEAN WHE SMEARS | 10-250V AC | Spie Note Below* |

*NOTE:

| Wattage for WME-A | | |
|-------------------|-----------|------------|
| | 24V AC/DC | 90-250V AC |
| Red | 0.6W | 1.1W |
| Yellow | 0.7W | 1.1W |
| Green | 0.5W | 1.1W |
| Blue | 1.0W | 1.5W |
| Clear | 1.0W | 1.5W |
| Buzzer | 1.0W | 1.4W |
| Waiting | _ | 0.6W |

Bulb Type:

| BTYLE | MODEL. | RATED | mun | |
|-------|--|-----------|--------------|-----|
| 1000 | Contract Con | VOLTAGE | and the same | 740 |
| 2 | WM-2027 / WM-2027FB | 24V AC/DC | DEV 11W | 39 |
| иант | WHERET/WW-212TFB | 198VAD | 140V 13W | -49 |
| 3 | WW-SCOT / WW-SCOTTES | SWA WOLDC | 26V 11W | 31 |
| нант | WM-010T/WM-012TFB | 120V AD | 140V 13W | 40 |
| (A) | WM-4021/WM-402178 | 24V AG/DG | 28V 11W | 31 |
| пант | WM-412T/WM-412TFB | SMVAC | 140Y 13W | -49 |
| | WM-602T/WM-602TFB | 284 AC/DC | SEV 1TW | -31 |
| DIGHT | WM-S12T/WM-S12TFR | 120V AC | 140V 12W | 45 |

(Natio + 200-240V AC version available by special order.

WM Series Wall Mounted Indicator—

The WM Series solves your space problems! Designed for easy mounting to save you both time and money.



80mm Profile

- Colors available: red, yellow, green, blue, and clear.
- *IP Rating: IP-65 (FB versions, upright only).
- Can be mounted vertically or horizontally to either front panel or ceilings.
- Alarms: WME-AFB type includes two selectable, single-tone intermittent alarms with volume 80dB (at 1m), while WM-TFB type has 1 alarm with an alternating 2-tone.
- FB types: approx. 60 flashes per minute.
- WME-A types: Free-voltage style available, 90 to 250V AC.
- NPN or PNP open collector compatible (24V DC only).
- 1 stack versions available by special order for WME-A/AFB.

NOTE: See pages 22 & 23 for wiring and dimensions.

WSL

Manual Indicating Light

WSL

Continuous Light

WSLF °

Continuous and Flashing Light with Audible Alarms

| MODEL | OVERALL HEIGHTIMM | Color |
|--------------------|-------------------|-------------------------|
| WSL-SW-PYG (wall) | 533 | RED/YELLOW/GREEN |
| WSL-3D-RYG (desk) | 487 | RED/YELLOW/GREEN |
| WSL-4W-RYGB (wall | -595 | RED/YELLOW/GREEN/RILLIE |
| WSL-4D-RYGB (desk) | 517 | RED/YELLOW/OREEN/BLUE |

| MODEL | CARLIET HEIGHLILLING | Color |
|----------------------|----------------------|-----------------------|
| WSLF-SW-RYG (wall) | 547 | PET/YELLOW/GPEEN |
| WSLF-3D-FTYG (deat) | 539 | RED/YELLOW/DREEN |
| WSLF-4W-RYGB (wall) | 617 | RED/YELLOW/GREEN/BLUE |
| WSLF-40-FIYGB (desk) | 509 | RED/YELLOW/GREEN/BLUE |

HSST

Manual Indicating Light

HSST-312-RYG Continuous Light

The HSST-312 kit,complete as shown below:







WSL Series and HSST Work Station Lights—

LED Type Light

Application Examples:

- ✓ Assembly workstation process indicator.
- ✓ Office and warehouse employee status indicator light.
- ✓ Cashier and bank teller availability light.
- ✓ Any type of manually operated assembly shop.

NOTE: See page 23 for WSL dimensions.



ø50mm

- WSL/WSLF colors available: red, yellow, green, blue, and clear. HSST standard colors: red, yellow, and green.
- LED illuminating light offers maintenance-free operation.
- AC power adapter makes set-up easy in any location. (UL Listed)
- WSL/WSLF come with durable steel control box with rocker switches and 2 pole mounting options.
- WSL: Optional pole up to 1,000mm (SL-1000) available.
- WSLF version includes two separate alarms, and alarm can be added to one or all colors.
- HSST comes as a complete kit which includes:
 - 3 LED signal tower in red/yellow/green with 4 ft. cable.
 - 120V AC power supply with 6 ft. cord length.
 - 3 button switchbox with mounting screws.
 - 2 position mounting bracket with 2 adjustment screws.
 - 3 and 12 inch mounting poles.
 - Extension cable available in 10 ft. segments (DT-HSST-10).

Signal Towers

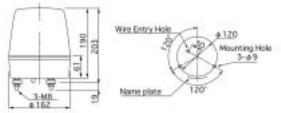
The **XP -24**— Large, durable strobe

| Large Strobe | | | | | | |
|--------------|-------|---------------------|--------------------------|--------|--|--|
| TED TAGE | POWER | RECOMMENDED FUSE | FLASHES PER MINUTE | WEIGHT | | |

Note: Average power consumption shown. Fuse rating reflects momentary peak current drawn by Xenon lamp

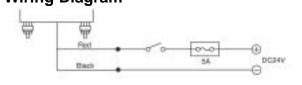
Dimensions (mm)

MODEL



WIRE LENGTH: 300

Wiring Diagram







ø162mm

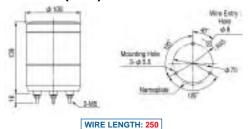
- Rated Voltage: 24V DC.
- Colors available: red, yellow and blue.
- Large design increases visibility over standard strobe products.
- Xenon discharge tube provides superior visibility at great distances and is not affected by vibration.
- Lenses are made of AS resin with superior weather resistance and light translucence.
- Main body is made of ABS resin with superior resistance to impact and heat.

Mini-Size Flashing

| MODEL | HATED VOLTAGE | POWER CONSUMPTION | PECOMVENDED FUSE | FLASHES PER MINUTE | WEIGHT |
|---------|------------------|-------------------|---------------------|--------------------------|--------|
| KX-12T | 12V DC | mini | 125V, 3A | | n 47W- |
| KX-24T | 24V DC | 8W | 125V, 1A | 30~90 | 0.42Kg |
| KX-120T | 120V AC | 4W | 250V, 0.5A | | 0.40Kg |

Note: Average power consumption shown. Fuse rating reflects momentary peak current drawn by Xenon lamp

Dimensions (mm)



NOTE: See page 31 for wiring diagram.

KX Series Signal Light—

The KX Series, with Xenon discharge tube, lamp life is not affected by vibration. Superior visibility.



- green, blue, and clear.
- Xenon lamp provides intense flash (night-time visibility 1000m or more).
- *Meets IP-23 (IP-55 with optional rubber gasket SZ-200).
- Adjustable flash rate: 30~90 flashes per minute.
- 12V and 220V versions only available by special order.

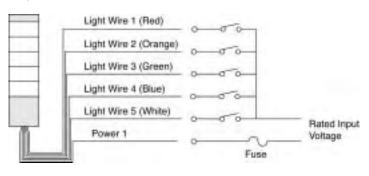
Signal Tower Wiring Diagrams

Refer to the tables and wiring diagrams below, to determine wiring, wire colors and voltages available

[Please Note: Light wire colors correspond to LED module colors, except]

Diagram #1— Continuous Only





that the Orange Wire is used for the Yellow Light.

Power 1

NPN

TRANSISTOR

ME, MEL, MES Series: 24VDC only, with only one polarity: plus (+) on Yellow (NPN). Opposite polarity with minus (-) on Yellow (PNP) is available by special order only.

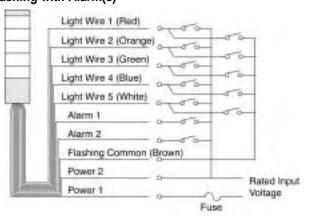
LME-Q Series: 24V model is DC only, with only one polarity: plus (+) on Yellow (NPN).

MT Series: 12V model also available.

Diagram #2— Continuous and Flashing with Alarm(s)

| DIAGRAM | #2 | WIRE COLORS | | |
|---|------------------|--------------------------|--------------------------|--|
| Continuous and Flashing with Alarm(s) | Rated Voltage | 1. Power 1 2. Power 2 | 1. Alarm 1 2. Alarm 2 | |
| WM-FB | 24 / 120 | 1. Yellow 2. Gray | 1. Sky Blue 2. None | |
| LE-FB LEL-FB | 24 | 1. Black 2. Gray | 1. Purple 2. Sky Blue | |
| LCE-FB, LME-FB, LME-FB-Q, SEFB, WE-FB, WEP-FB, WME-AFB | 24 | 1. Yellow 2. Gray | 1. Purple 2. Sky Blue | |

LME-FB-Q Series: 24V model is DC only, with only one polarity: plus (+) on Yellow (NPN).



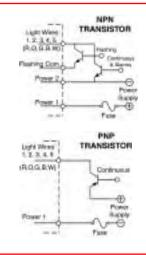


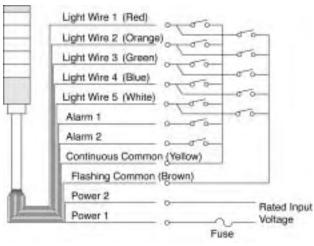
Diagram #3— Continuous or Continuous and Flashing with Alarm(s)

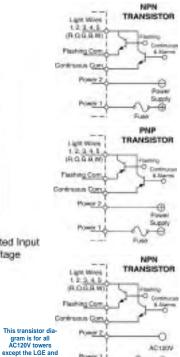
| DIAGRAM # | #3 | WIRE COLORS | | |
|---|------------------|--------------------------|--------------------------|--|
| Continuous or Continuous and Flashing with Alarm (s) | Rated Voltage | 1. Power 1 2. Power 2 | 1. Alarm 1 2. Alarm 2 | |
| LGE, LGE-FB | 24 / 120 | 1. Black 2. White | 1. Sky Blue 2. None | |
| LEL, LCE, SE, LME, LME-Q, WME-A | 120 | 1. Black 2. Gray | 1. None 2. None | |
| LCE-FB, LEL-FB, LME-FB, LME-FB-Q, SEFB, WME-AFB | 120 | 1. Black 2. Gray | 1. Purple 2. Sky Blue | |

LGE Series: All wires come with the unit, but for the Continuous Only version, the Brown and Sky-blue wires are not used.

LEL, LME, LME-Q, LCE, SE, WME-A Series: Continuous Only version does not include the Flashing Common (Brown) wire.

LCE Series and WME-A: Free-Voltage version (AC90-250V model) includes ground wire (Green/Yellow).



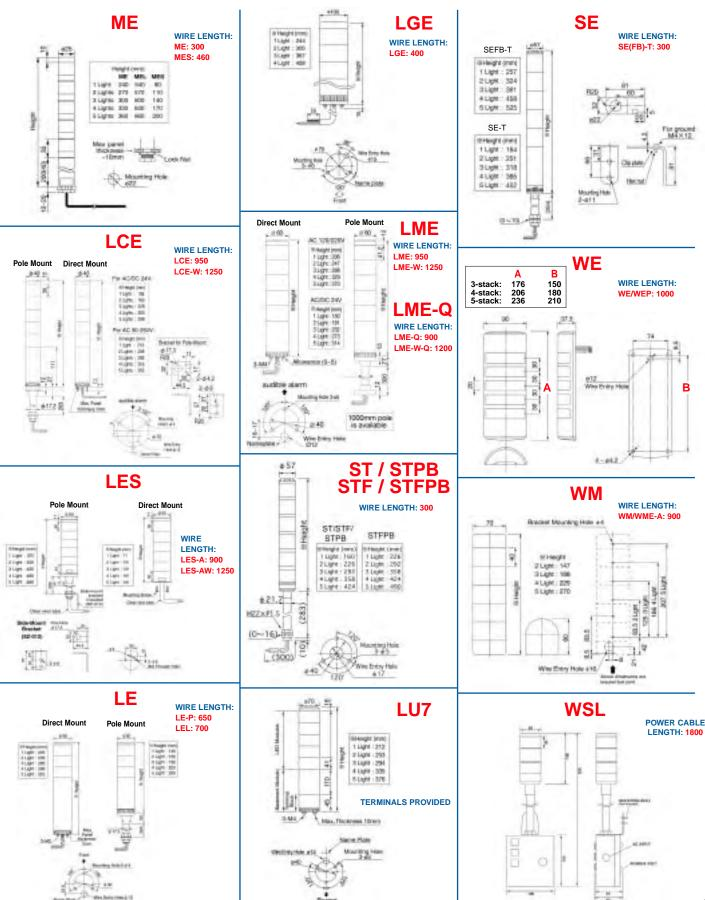


NOTES:

- 1. Transistors, switches and fuses shown are to be supplied by the customer.
- 2. Fuse rating is 1A (WM-24V model has a 3A fuse).
- 3. The WM and LGE Series have a fuse installed internally.
- 4. Never connect Brown to Gray.
- Open-collector transistor control is for 24VDC or 120VAC units except where noted.
 All 5 light wires are supplied even if not all colors are used, except for the following: MT, WE / WEP, WM, and LES Series.

Signal Tower Dimensions

Refer to the diagrams below to determine Signal Tower dimensions (in mm)



Rotating Warning Lights Beacons & Cubes

Rotating Warning

| MODEL | PAGE |
|--------------|------|
| RU | 25 |
| PS | 25 |
| PEW/PES | 26 |
| KP | 26 |
| RH-A/RHB-A | 27 |
| WH-A/WHB-A | 27 |
| WK-A/WKB-A | 27 |
| SKH-EA | 28 |
| SKH-A/SKHB-A | 28 |
| | |

Cube Tower

| KUS | 29 |
|-----------------|----|
| KJS/KJSB | 30 |
| KJ/KJB | 30 |
| Wiring Diagrams | 31 |



Warning Lights

Mini-Size

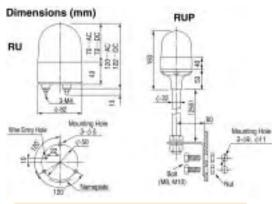
RU

Rotating Beacon

RUP

with Pole and Bracket


| MODEL | BATED | CURRENT | min m | | ROTATION | WEIGHT RURS RURSP | |
|-------------------|---------|---------|-------|-----|----------|----------------------|---------------|
| MODEL | VOLTAGE | DRWW | BULB | No. | MINUTE | FUFS | AUPROP |
| HU/HUP-12 | 12V DC | 0.5A | 12V6W | 20 | | | n mr. |
| RU/RUP-24 | 24V DC | 0.3A | 24V6W | 21 | 120 | D.4Ng | 0.8%g |
| RU/RUP-120 | 120V AC | 0.1A | 12V6W | 20 | - | 0.6Kg | 1.0Kg |



NOTE: See page 31 for wiring diagram.

RU Series Mini-Size Beacon—

The RU Series, mini-size, revolving warning lights. A bright idea for control signals and productivity.



- Colors available: red, yellow, green, and blue.
- *IP Rating: IP-23. RU meets IP-55 with rubber gasket SZ-210.
- Uses incandescent automobile bulb for longer life.
- Lenses: Made of shock and heat resistant polycarbonate resin.
- Integral rotating parabolic reflector makes light visible from a distance.
- RUP includes 300mm steel pole and bracket (SZ-013), nuts & washers.
- Rotates 120 times a minute.
- 12 volt version is only available by special order.

Mini-Size

PS

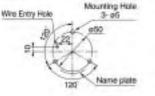
Continuous Light

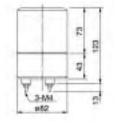
PSF

Flashing Light

| MODEL | PATED VOLTAGE | BULB | No. | CURRENT | WEIGHT |
|------------|------------------|----------|-----|---------|--------|
| PB/PSF-12 | 12V AD/DC | 12V10W | 9 | 18 | |
| PS/PSF-24 | 24V AC/DC | 24V 10W | 10 | 0.5A | 0.3Kg |
| PS/PSF-120 | 120V AC | 140V 10W | 15 | 0.1A | |

Dimensions (mm)





NOTE: See page 31 for wiring diagram.

PS Series Mini-Size Beacon—

The PS/PSF Series, attractively designed mini-size warning lights.



- *IP Rating: IP-23 (meets IP-55 with rubber gasket SZ-210).
- Rubber gasket available for wash-down application.
- PSF flashes 60 times a minute, using solid state circuitry.
- Lenses are made of heat and shock resistant polycarbonate resin.
- 12 volt version is only available by special order.
- Optional mounting brackets available (SZ-30L, SZ-30T).

PEW/PES

Super Mini Size

PEW

Continuous and Flashing

PEW/B

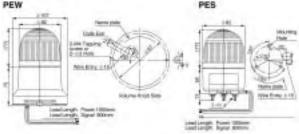
with Audible Alarm

PES

Continuous and Flashing

| MODEL | RATED VOLTAGE | WATTAGE | FREQUENCY OF FLASH | SOUND LEVEL (BUZZER TYPE ONLY) |
|------------|------------------|---------|-----------------------|-----------------------------------|
| PEW-24T(B) | 24V AG/DC | 2.5W | Approx. 160/120/60 | From 70dB to 85dB |
| PES-24T | 24V AC/DC | 1.50 | times/minute | (at 1m) |





NOTE: See page 31 for wiring diagram.

PEW/PES LED Dome Indicator—

The PEW/PES dome shape provides increased visibility and the LEDs provide years of maintenance-free operation.









ø82mm

- Colors available: red, yellow, green, and blue.
- *IP Rating: PEW meets IP-65, PES meets IP-23 (IP-55 w/gasket SZ-210).
- Flashing function available in three different flash rates: 60 fpm, 120 fpm, 180 fpm.
- Dome is visible from top and sides.
- PEW-B features 85dB/m adjustable audible alarm with volume control.
- Low power consumption.
- PES: Optional mounting brackets available (SZ-30L, SZ-30T).

KP-A

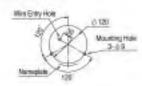
Large Size

KP-A

Rotating Beacon

| MODEL | RATED VOLTAGE | CURRENT | BULB | No. | ROTATION PER MINUTE | WEIGHT |
|---------|------------------|---------|---------|-----|---------------------------|--------|
| KP-24A | 24V DC | 1.5A | 24V35W | 57 | 160 | 1.1Kg |
| KP-120A | 120V AC | 0.4A | 120V40W | 60 | 140 | 1.2Kg |

Dimensions (mm)





NOTE: See page 31 for wiring diagram.

KP Series Large Size— The KP Series, large size warning light, is ideal for extreme temperatures or chemically exposed areas. All plastic and rust free.







ø162mm

- Colors available: red, yellow, green & blue.
- Meets IP-23 rating.
- Anti-UV coated body protects from fading, for long term use.
- Stainless steel bolts and nuts protect from rusting.
- Motor operates at extreme low temperatures of -22°F (-30°C).
- Suitable for chemically exposed areas.
- Optional mounting bracket SZ-008 available.

Rotating Warning Lights

PATLITE

RH-A RHB-A

Mini-Size

RH-AUL

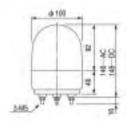
Rotating Beacon

RHB-AUL

with Audible Alarm

| MODEL | RATED VOLTAGE | CLIRRENT | BULB | No. | ROTATION PER MINUTE | WEIGHT |
|--------------|------------------|----------|--------|-----|---------------------------|--------|
| RHRHB-24AUL | E4V.DC | 0.5A | 24V10W | 10 | 170 | 0.4Kg |
| RHRHB-126AUL | 120V AC | 0.1A | EZVSW | 11 | 170 | D.6Kg |

Dimensions (mm)

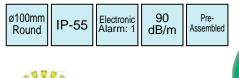




NOTE: See page 31 for wiring diagram.

RH-A/RHB-A Series Mini-Size—

The RH-A/RHB-A Series are mini-size, versatile, durable & compact revolving warning lights. Terminal block allows easy wiring.













Rubber Gasket SZ-200A

ø100mm

- Colors available: red, yellow, green, and blue.
- IP-55 rated, and comes with rubber gasket SZ-200A.
- RHB-A has an integral alarm (hi-pitch tone 90dB at 1m) that sounds with light operation.
- Integral rotating parabolic reflector makes the light visible from long distances.
- Rotates 170 times per minute.
- Optional mounting brackets available (SZ-30L, SZ-30T).

WH-A/WHB-A WK-A/WKB-A

Wall Mount Beacons

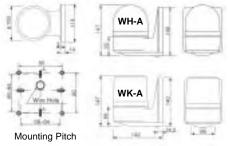
WH-A / WK-A

Rotating Beacon

with Audible WHB-A / WKB-A Alarm

| MODEL | HATED VOLTAGE | HULB | No | PER MINUTE | WEIGHT |
|------------------------|---------------|---------|----|---------------|--------|
| WH-12A / WK-12A | 127 00 | 12910W | 9 | 170 | D.SKg |
| WH-24A / WK-24A | 24V DC | 24V10W | 10 | 170 | 0.5%g |
| WH-120A / WK-120A | 120V AC | 12VSW | 11 | 170 | 0.7903 |
| WHIE-12A / WKB-12A | 12V DC | 12V10W | 9 | 170 | 0.5Kg |
| WHB-24A / WKB-24A | 24V DC | 249/10W | 10 | 170 | 0.5Kg |
| WHEN TOTAL / WARR-100A | 196V AC | 19USW | 11 | 178 | 5.790a |

Dimensions (mm)



NOTE: See page 31 for wiring diagram.

WH-A and WK-A Series Wall Mount Beacons—

Colorful wall-mounted rotating beacons in 2 dome styles.

ø100mm IP-54* Electronic Alarm: 1 dB/m Round IP-23





WH-A / WHB-A





ø100mm

- Colors available: red, yellow, green, and blue.
- WK-A / WKB-A
- *WHB-A & WKB-A (upright) meet IP-23, WH-A & WK-A meet IP-54.
- Unique beacon with side mount bracket is perfect for vertical, horizontal or inverted mounting positions.
- Electronic buzzer emits sounds intermittently as the light rotates.
- Main body is made of ABS resin and dome is made of shock and heat resistant polycarbonate resin.
- 12V versions are only available by special order.

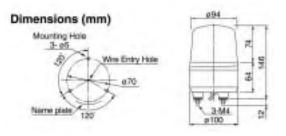
SKH-EA

Mini-Size

SKH-EA

Rotating Beacon

| 1 | MODEL | RATED VOLTAGE | BULB | No. | ROTATION PER MINUTE | WEIGHT | |
|---|-----------|------------------|--------|-----|---------------------------|--------|--|
| 1 | SKH-12EA | 12V DC | 12V10W | 8 | - | 0.4Kg | |
| 1 | SKH-24EA | 24V DC | 24V10W | 10 | 170 | | |
| 1 | SKH-120EA | 120V AC | 12V5W | 11 | | 0.6Kg | |



NOTE: See page 31 for wiring diagram.

SKH-EA Series Mini-Size—

The SKH-EA Series are mini-size, low cost, rotating warning lights used for a variety of applications.



ø100mm

- Colored acrylic lenses available in red, yellow, green, and blue.
- IP Rating: IP-23.
- Integral rotating parabolic reflector makes the light visible from long distances.
- Uses automobile bulb for longer life.
- Contains a spare bulb inside the housing.
- 12V version is only available by special order.
- Optional mounting brackets available (SZ-30L, SZ-30T).

SKH-A SKHB-A

Standard Size

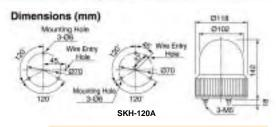
SKH-A

Rotating Beacon

SKHB-A

with Audible Alarm

| MODEL | RATED | BULB | | ROTATION | WEIGHT | |
|----------------------|---------|--------|-----|----------|----------|--|
| MODEL | VOLTAGE | DOLL | No. | MINUTE | PARTIE I | |
| SKH-101A / SKHB-12A | 12V DC | 12V10W | .0 | | 0.4Ка | |
| SKH-102A / SKHB-24A | 24V DC | 24V10W | 10 | | u-ang | |
| BKH-110A / SKHB-100A | 100V AC | 12VEW | 11 | 170 | | |
| SKH-112A / SKHB-120A | 120V AC | 12V5W | 11 | | 0.6Kg | |
| SKH-120A / SKHB-220A | 220V AC | 12V5W | 11 | | | |



NOTE: See page 31 for wiring diagram.

SKH-A Series Standard Size—

The SKH-A Series, economic rotating lights, come with one-piece lens and base.



- Colored acrylic lenses available in red, yellow, green, and blue.
- Integral rotating parabolic reflector makes the light visible from long distances.
- Uses automobile bulb for longer life.
- SKHB-A has an integral alarm (Hi-pitch tone 90dB/m) that sounds with light operation.
- 12V, 100V and 220V versions are only available by special order.
- IP Rating: IP-23.
- Optional mounting brackets available (SZ-30L, SZ-30T).

PATLITE KUS

Light Units

KUS Series Multi-Layer Units—

The KUS Series cube tower, with advanced technology, combines two different lights on one unit and has a modular design.





diament) t





Yellow Green Blue

KUS-EA

KUS-S

LED Type


Incandescent Bulb Type

Clear



Alarm Unit

KUS-B



Base Units

KUS

Continuous Light

KUS-F Continuous or Flashing Light

| KUS-S II | noundescr | NOTE: | NOTE | in many | KUS-F (Con | fruous or Flammy | | | |
|----------------|-----------------|---------|---------|------------|------------|------------------|----------|---------|-----|
| MAIT | COLOR | VOLTAGE | wile | N. BARR | DATE | PATEG | The same | | |
| 416.64 | REIL | | | | | LINETT | YOUTAGE | WATTALK | |
| 118-51 | YELLOW | | | | KUB DA | 24V AC/DC | | | |
| 498.60 | DREN | DAYOU | 500 | DEVEN | DEVENT | SHADAL | 10000 | 0111000 | 21W |
| K15-6-8 | BUILE | | | No. | 61/5-120 | 120V AC | HAN | | |
| 905-5-0 | CLEAR | | | 41 | MUS-1128 | I SULVE AND | | | |
| KUS-B | 76 | は松 | NOSC N | SEUNT | WLIS-DAF | SHY AC/DO | 10.00 | | |
| ALARMI UNIT | AMES VOLTAGE | WATTAN | e 40 | N.LAME | KUB-120F | 180V.AD | MAX. | | |
| MUS 6 | SAN DC | 0.5W | 706 | SECTION ST | Note that | 18017 | | | |
| KUS-EA | 0.EDF | | | | | | | | |
| LIGHT | 000.0 | P M | MO TAKE | WATTAGE | | | | | |
| KUS-EAR | neo | 24 | VOC | 1.2W | | | | | |
| KUS-EAY | VELLO | M 34 | DC | 1.2W | | | | | |
| KUSSAG | ORES | 24 | VOC | O.EW | | | | | |

Ø70mm

- *IP Rating: IP-54 (except the KUS-B).
- Lenses: Made of heat & shock resistant polycarbonate resin.

Assembly Required

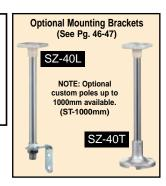
- Light modules can be stacked up to 4 high in any color combination.
- Each light module has a built-in dip switch to control the light, on or off.
- Light units and base unit sold separately.
- Maximum operating capacity of base unit is 21 watts.
- KUS-F flashes 60 times a minute.

How to Order (Example)

Three LED lights (Red, Yellow, Green) with flashing at input voltage of 24V AC/DC:

- 1. Power Unit: KUS-24F x 1 pc 2. Light Module: KUS-EA-R x 1 pc KUS-EA-Y x 1 pc
 - KUS-EA-Y x 1 pc KUS-EA-G x 1 pc

NOTE: See page 31 for wiring diagram.



KJS/KJSB KJS/KJSB Slim Size— Mirrored parabolic reflector increases

Slim Size

KJS

Rotating Beacon

KJSB

with Audible Alarm

| STYLE | MODEL. | AATED VOLTAGE | WATTAGE | BULE | No | NEGHT |
|-------|--------------|---------------|---------|---------|----|--------|
| 6 | KJ81KJ88-102 | SWIDC | 12W | DIV 10W | 10 | (7.5Mg |
| шант | KISK(89 H) | SSEV AC | MAX | 12V MA | 4 | 0.7%g |
| 2 | KJENKER-202 | MV DC | DWW | 24V 19W | 10 | 0.0Kg |
| uain | CENTER 212 | 120V AC | 18W | 124 SW | 11 | 1.2Ng |
| 3 | AUSX,08-002 | 34V DC | 38W | 24V 13W | 10 | 1.2%) |
| LIGHT | KASKASS-312 | 120V AD | EW | izy sw | 11 | (.6Ng |

KJ/KJB

Standard Size

KJ

Rotating Beacon

KJB

with Audible Alarm

| STYLE | WOOGL | VALUE OF | WITHE | BULB | No. | WEERS |
|------------|-------------|----------|-------|---------|-----|-------|
| 1 | HJHJ85-102 | 241/00 | 1216 | SHI TOW | 10 | 1.04 |
| LIGHT | KJKJB112 | 120V AC | 711 | 124.500 | ti | 129 |
| 2 LIGHT | KJKJ8-202 | 84VOC | 23W | 24¥ 10W | 111 | 1.542 |
| LIGHT | KJKJB-212 | 120V AC | 10W | tzvsw | 11 | 2.044 |
| 3 | KJKJB-302 | BIVOC | ann | 249 10W | 10. | 104 |
| LIGHT | KJKJB-912 | 120V AC | -1600 | 127 100 | ** | 2.849 |
| + | K.IK.ID-402 | 247.00 | 4000 | 344 10W | 10 | 25% |
| LIGHT | KJK46412 | 180V AC | 2041 | 12Y SW | 11 | 104 |

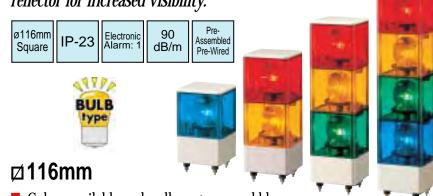
NOTE: See page 31 for wiring diagrams.

Mirrored parabolic reflector increases visibility on this slim rotating beacon.

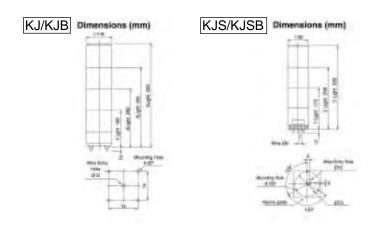


KJ/KJB Series Standard Size—

Larger beacon uses mirrored parabolic reflector for increased visibility.

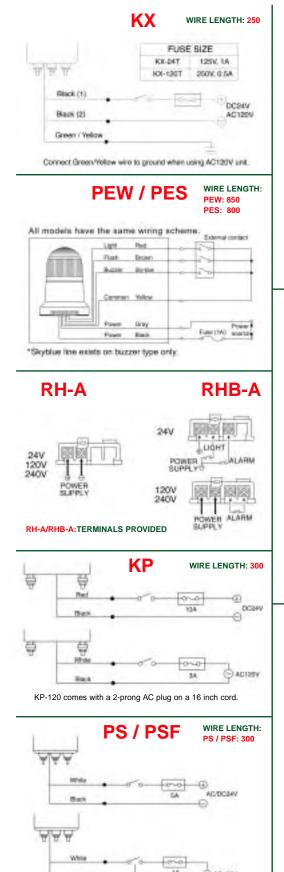


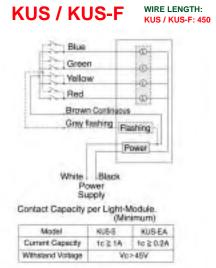
- Colors available: red, yellow, green, and blue.
- IP Rating: IP-23.
- Integral rotating parabolic reflector makes the light visible from a distance. KJS/KJSB rotates 160 times/minute, KJ/KJB 130 times/minute.
- Lenses can be arranged in any combination desired.
- Each light can be operated separately.
- KJSB and KJB have an integral alarm that sounds intermittently.
- KJS/KJSB: Optional mounting brackets available (SZ-30L, SZ-30T) & SZ-007.

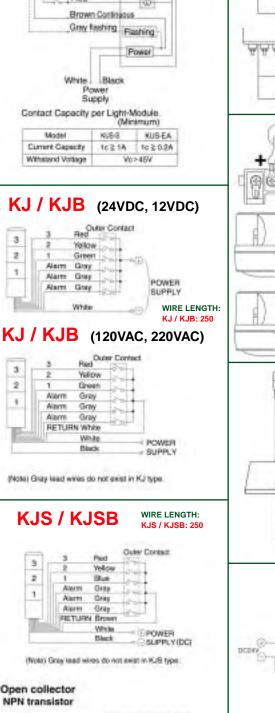



Beacon/Cube Wiring Diagrams

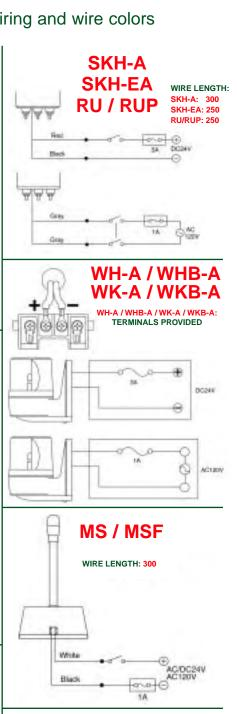
Refer to the wiring diagrams below to determine wiring and wire colors

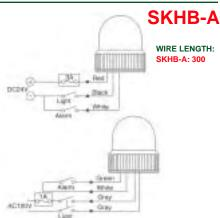












Audible Alarms

Voice Synthesizers

Melody • Chime • Alarm Sound

Voice Synthesizer MODEL 33 BT PV 34-35 EVB 36 **EVW** PVW **EW/EWS** EB-K, EB-L, EMB, ESB, ETB-B 40 BA/BC Alarm w/ Rotating Light LGEH 43 **KJT Sound Selection** 45



PATLITE



Alarm

BT-KA

Alarm

• BT-KA has 8 distinctive alert sounds.

Chime

BT-L

Chime Phone

- BT-L has 6 melodies and 2 chime sounds.
- Choose from F, Q, or S type combinations.

Melody

BT-M

Melody Phone

- BT-M has 8 different popular melodies.
- Choose from G, H, or P type combinations.

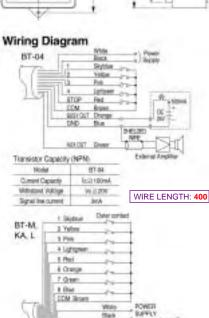
Voice Synthesizer

BT-V

Signal Voice

- BT-V is a programmable voice unit that can replay up to 4 messages with 64 sec. of total program time.
- Produces a clear 64Kbit/sec. sound
- Select voice messages, alarms, chimes and melodies from our command library.
- Custom message programming is also available.

Dimensions (mm)



BT has a 3 Position Mounting Bracket: Install directly to the panel enclosure w/ detachable mount Permanent tamper-free mount Flush mount for concealed look

BT Series Audible Alarm—

The BT Series, with voice, melody, chime and alarm capability, has variable audible control. Includes a compact, but loud speaker.



- Meets IP-54 rating.
- NPN open collector transistor compatible.
- One-shot contact closure (>100mS) replays selected channel one time only (BT-V).
- Continuous contact closure replays selected channel repeatedly.
- Mounts anywhere with 3 position bracket.
- Moisture proof structure, suitable for moist environments.

| B | T-ŀ | (A: | Has | 8 | distinctive | alert | sounds. |
|---|-----|-------------|-----|---|-------------|-------|---------|
|---|-----|-------------|-----|---|-------------|-------|---------|

| MODEL | VOLTAGE | CONSUMPTION | VOLUME | WEIGHT | |
|----------|-----------|-------------|--------|--------|--|
| BT-24KA | 24V AC/DC | 3.5W | Max. | 0.43kg | |
| BT-120KA | 120V AC | 3W | 85dB/m | 0.5kg | |

BT-L: 6 melodies and 2 chime sounds. Choose from F, Q, or S types.

| MODEL | VOLTAGE | CONSUMPTION | VOLUME | WEIGHT 0.43kg | |
|---------|-----------|-------------|--------|------------------|--|
| BT-24L | 24V AC/DC | 3.5W | Max. | | |
| BT-120L | 120V AC | 3W | 85dB/m | 0.5kg | |

BT-M: 8 different popular melodies. Choose from G, H, or P types.

| MODEL | VOLTAGE | CONSUMPTION | VOLUME | WEIGHT |
|---------|-----------|-------------|--------|--------|
| BT-24M | 24V AC/DC | 3.5W | Max. | 0.43kg |
| BT-120M | 120V AC | 3W | 85dB/m | 0.5kg |

BT-V: Select voice messages.

| MODEL | RATED VOLTAGE | POWER | VOLUME | WEIGHT |
|---------|------------------|-------|---------|--------|
| BT-24V | 24V AC/DC | 7W | Approx. | 0.43kg |
| BT-120V | 120V AC | 4W | 85dB/m | 0.5kg |

NOTE: 100V AC, 220V AC versions available by special order.















PATLITE PV Series— Programmable Voice/Message Annunciator










Multi-Message Controller

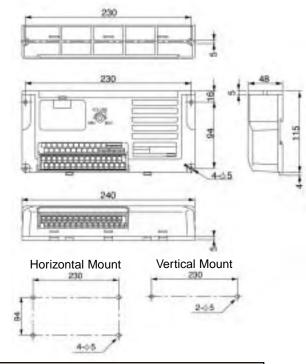
PV

Voice Synthesizer





- Up to 32 channel programming with a choice of 64 seconds or 128 seconds of total program time.
- High quality 64Kbit/sec. speech chip creates clear playback.
- 1-bit (1 to 16 channel only with a single contact closure) or 6-bit (1 to 32). Binary input system.
- Maximum output level of 110dB/m with an adjustable volume.
- DIN rail or standalone, vertical or horizontal mounting available.
- Auxiliary output allows connection to external amplifier.
- NPN or PNP open collector transistor compatible.



Programming

Command Library: The Command Library is a compilation of over 3000 pre-recorded industry words and numbers (female voice), and sounds. Each command from the library is in alphabetical order and provides the length of words in seconds to assist in creating the message.

Library Programming: Choose up to 8 words from the Command Library to create your message for each channel. A maximum of 32 channels can be programmed.

Custom Programming: Give us the messages that apply to your particular application, up to 64 seconds or 128 seconds of total program time and up to 32 individual channels.

The PV Series, programmable multi-message controller, is a unique audible controller that allows the flexibility of programming voice messages or any type of sounds to indicate machine status.

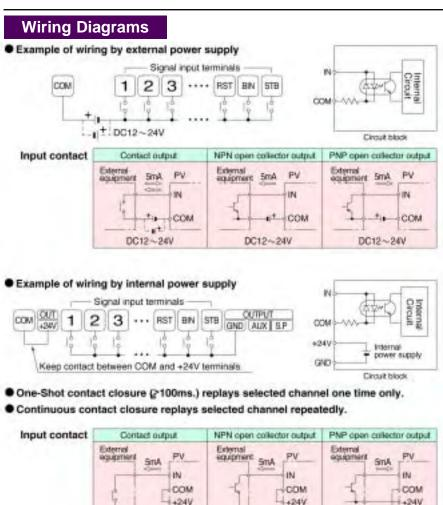
Mountings

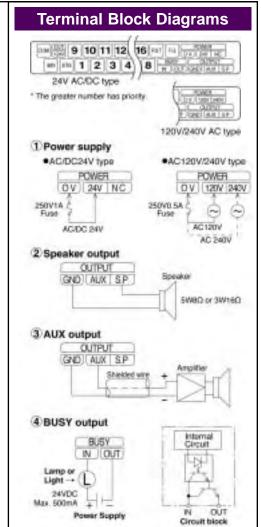
The PV can be mounted vertically, horizontally or simply mount to DIN rail.

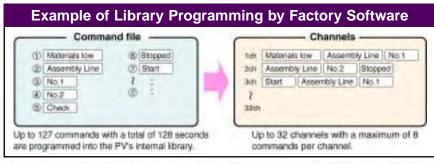












GND

GND



| MODEL | RATED VOLTAGE | POWER CO | PLYSICX VICE | CHANNEL | MAX. OUTPUT | MESSAGE INPUTS | OPERATING TEMPERATURE RANGE | VOLUME | TOTAL PROGRAM TIME | WEIGHT |
|----------|------------------|----------|--------------|--------------|----------------|-------------------|--------------------------------|---------------------------|-----------------------|--------|
| PV-30JEX | 24V ACIDO | 4W | 1589 | 16 (1 Bit or | SW BO | 1871 Blor | -10°C~+55°C | Approx. 110dB/e with :: | 64 or 128 sec. | 0.46kg |
| PV-32TEX | 120V AC | 6W | 1986 | 32/ Binary | DAY BY | 6/Binary | Russ than 80% FRO | optional speaker (SPW-SE) | 64 or 128 sec. | 0.61cg |

GND



90 dB/m

Wall Mount

Panel Mount

60 Seconds Collector Compatible

Assembled

PATLITE

Self-Recordable Voice Annunciator

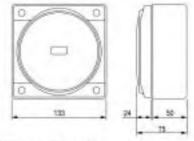
EVB-04

Voice Synthesizer

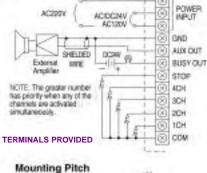
| MODEL | RATED VOLTAGE | CHAMEL | MESSAGE THE | WATTAGE | TEMPERATING TEMPERATURE BANGE | VOLUME | WEIGHT |
|----------|---------------------|--------|----------------|---------|-------------------------------------|----------------|--------|
| EVB-04.F | 24/ ACIDO | 4 | 60 SEC. | 9W | -10°C~ +55°C | Max. 90dB/m | 0.8Kg |
| EVB-04TF | 120V/ 220V AC | | | | | | 1.0Kg |

KF/100-220V versions are available by special order.

Dimensions (mm)



Wiring Diagram





EVB-D Series Self-Recordable Annunciator—

The EVB Series is a box design with easy self-recording. Record up to 4 messages with 60 seconds total recording time.



133mm square

- Program in the field with optional microphone (MC-EV).
- High quality voice synthesizer replays up to 4 messages with 60 seconds of total program time.
- Maximum output level of 90dB/m with an adjustable volume.
- NPN open collector transistor compatible.
- Two mounting options: wall mount or panel mount.
- Auxiliary output allows connection to external amplifier.
- Easy recording and playback.
- NPN open collector permits direct connection to a PLC.
- Using BUSY terminals, a revolving light or display can be operated during voice output.

PATLITE EVV

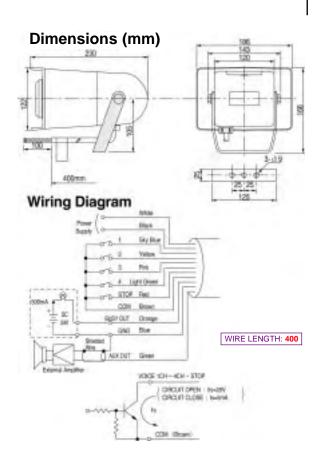
Recording and Playback

EVW-04

Voice Synthesizer

| MODEL. | RATED VOLTAGE | POWER CONSUMPTION | VOLUME | WEIGHT |
|----------|------------------|-------------------|------------------|--------|
| EVW-04JF | 12/24V AC/DC | 12W | | 1.2kg |
| EVW-04KF | 100V AC | 18W | 105dB (at 1m) | 1.4kg |
| EVW-04QF | 220V AC | TRW | | 1.4kg |

220V version is only available by special order.



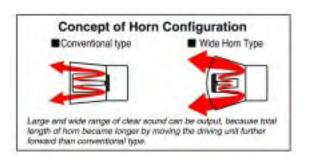
EVW Series Recording and Playback—

The EVW Series has easy recording with attached microphone. Record up to 4 messages with 60 seconds total recording time.





- Easy recording and playback with optional microphone (MC-EV).
- Meets IP-53 for washdown requirements.
- Anti-corrosive stainless steel bracket.
- Clear sound with original wide horn style.
- High quality voice synthesizer replays up to 4 messages with 60 seconds of total program time.
- High volume, maximum 105dB at 1m, adjustable.
- NPN open collector permits direct connection to a PLC.
- Auxiliary output allows connection to external amplifier.













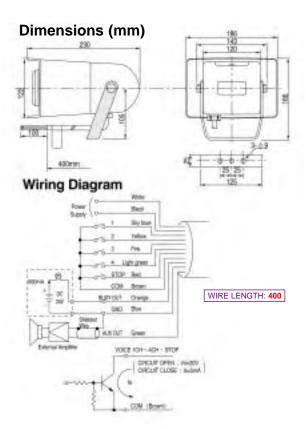
PATLITE PVV

Playback Only

PVW-04 / 15 Voice Synthesizer

| MODEL | HATED VOLTAGE | POWER CONSUMPTION | VOLUME | WEIGHT |
|----------|------------------|-------------------|------------------|--------|
| PVW-04JF | 12/24V AC/DC | 12W | | 1.3kg |
| PVW-04DF | 48V DC | 10W | Арргох. | 1.3kg |
| PVW-04KF | 100V AC | 18W | 105dB (at 1m) | 1.4kg |
| PVW-04QF | 220V AC | 18W | ****** | 1.4kg |
| PVW-15JF | 12/24V AC/DC | 12W | | 1.3kg |
| PVW-15DF | 48V DC | 10W | Approx. 106dB | 1.3kg |
| PVW-15KF | 100V AC | 18W | (at-1m) | 1.4kg |
| PVW-15QF | 220V AC | 18W | | 1.4kg |

48V and 220V versions only available by special order.



PVW Series Playback Only—

The PVW Series is perfect for use in noisy environments. They can replay messages up to 64 seconds long.





- Meets IP-53.
- Anti-corrosive stainless steel bracket.
- Clear sound with original wide horn style.
- High volume, maximum 105dB at 1m.
- NPN open collector permits direct connection to a PLC.
- Internal adjustable volume control to match a range of environments.
- PVW-04: Up to 4 messages for a total of 64 seconds can be set.
- PVW-15: Up to 15 messages for a total of 64 seconds can be set.
- Clear sound from voice synthesizers is given by the high bit rate (ADPCM 64 bit/s).
- Available with optional extension amplifier (PVA-30=30W) connected to AUX OUT.
- Replaying message may be stopped by "stop" input.
- The playback start signal is input from a switch on an external device. If the signal is received once, the message will be played once; and if the signal is continued, the message will be repeated.



PATLITE

EW/EWS

Horn Style Alarm

EW-KA/EWS-KA

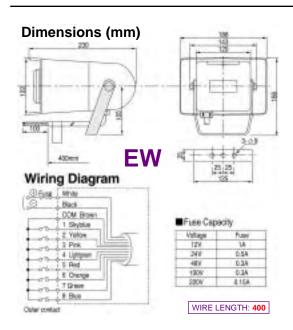
Alarm

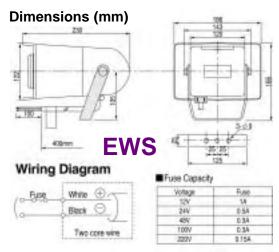
EW-L / EWS-L

Chime Choose from Sound Types: F, Q, S

EW-M / EWS-M Choose from Sound Types: G, H, P

Melody





Sound selection is made by dip switch selection (Caution) polarity of power supply in case of DC

WIRE LENGTH: 400

EW/EWS Series Horn Style Alarm—

The EW/EWS Series with large volume, is perfect for use in noisy factories.



- Meets IP-65.
- NPN open collector permits direct connection to a PLC.
- EW-K & EWS-K: has 8 distinctive alert sounds.
- EW-L & EWS-L: has 6 melodies and 2 chime sounds.
- EW-M & EWS-M: has 8 different world familiar melodies.
- Integral volume control.
- Universal mounting bracket permits easy installation in any location.
- LSI digital synthesizer assures continuous high quality sound reproduction for the life of the system.
- EWS: Select one sound by dip switch from 8 pre-installed sounds.

| MODEL | RATED VOLTAGE | POWER CONSUMPTION | VOLUME | WEIGHT |
|-------------|------------------|-------------------|---------|--------|
| EW/EWS-24M | 12/24V AC/DC | BW | | 1.2kg |
| EW/EWS-48M | 48V DC | 10W | | 1.2kg |
| EWEWS-100M | 100V AC | 12W | | 1.4kg |
| EWEWS-220M | 220V AC | 13W | | 1.4kg |
| EW/EWS-24L | 12/24V AC/DC | BW | Max. | 1.2kg |
| EW/EWS-48L | 48V DC | 10W | 105dB | 1.2kg |
| EWEWS-100L | 100V AC | 12W | (at tm) | 1.4kg |
| EW/EWS-200L | 200V AC | 13W | | 1.4kg |
| EW/EWS-24K | 12/24V AC/DC | 8W | | 1.2kg |
| EW/EWS-48K | 48V DC | 10W | | 1.2kg |
| EWEWS-100K | 100V AC | 12W | | 1.4kg |
| EW/EWS-200K | 200V AC | 13W | | 1.4kg |

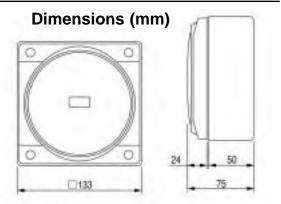
48V, 200V and 220V versions only available by special order.

NOTE: See Page 45 for the Sound Type Selection Chart.

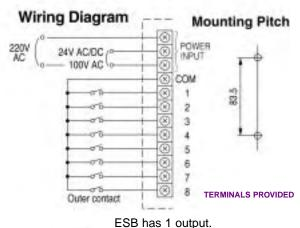
EB-K, EB-L EMB, ESB ETB-B

Box Style Alarm EB-K 8 Output Alarm Chime Choose from Sound Types: F, Q, S EMB 8 Output Melody Choose from Sound Types: G, H, P ESB 1 Output Alarm

Alarm



ETB-B 4 Output



For panel mount application, cut square hole to 130mm. Panel thickness must be 5mm or less.

EB, EMB, ESB & ETB Series Box Style Alarms, Wall or Panel Mounts—

The EB, EMB, ESB and ETB Series have a simple box design that fits with various types of machinery.









133mm square

- LSI digital synthesizer assures continuous high quality sound reproduction for the life of the system.
- Two mounting options: wall or panel mount.
- Units are operated by a continuous contact closure and replay selected channel repeatedly.
- **EB-K** has 8 distinctive alert sounds.
- **EB-L** has 6 melodies and 2 chimes.
- **EMB** has 8 different popular melodies.
- **ESB** has 1 output, alarm.
- **ETB-B** has 4 different alarm sounds.

| MODEL | RATED VOLTAGE | POWER | VOLUME | WEIGHT |
|----------|------------------|-------|--------|--------|
| EB-24KA | 24V AC/DC | 6W | | 0.7kg |
| EB-120KA | 120V AC | 7W | Max | 0.9kg |
| EB-24L | 24V AC/DC | 6W | 95dB/m | 0.7kg |
| EB-120L | 120V AC | 7W | | 0.9kg |
| EMB-24 | 24V AC/DC | 6W | Max. | 0.7kg |
| EMB-120 | 120V AC | 7W | 90dB/m | 0.9kg |
| ESB-24P | 24V AC/DC | 4W | Max | 0.7kg |
| ESB-120P | 120V AC | 5W | 93dB/m | 0.9kg |
| ETB-24B | 24V AC/DC | 6W | Max | 0.7kg |
| ETB-120B | 120V AC | 7W | 95dB/m | 0.9kg |

NOTE: See Page 45 for the Sound Type Selection Chart.

BM

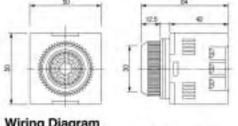
Compact Panel Mount Alarm

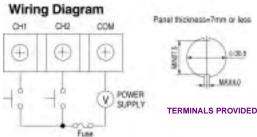
BM

Signal Phone



Dimensions (mm)





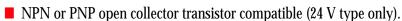
BM Compact Panel Mount Alarm—

The BM Series, extremely small design complete with two buzzer sounds. Ideal for use with control panels or production equipment.



50mm square (ø30mm)

- Ultra compact size.
- Provided with 2 selectable, distinctive alert sounds.
- High volume in a compact unit (volume is not adjustable).



- Continuous contact closure replays selected channel repeatedly.
- Channel 1 has priority.

| MODEL | RATED VOLTAGE | POWER CONSUMPTION | VOLUME |
|---------|------------------|-------------------|---------------------|
| BM-202H | 24V AC/DC | 0.4W | 85dB/m (Approx.) |
| BM-212H | 120V AC | 2.5W | 90dB/m (Approx.) |



BA/BC

Compact Panel Mount Alarm

BA-K

Alarm Four Choose from Sound Types: A, D

BC-L

Chime Phone Choose from Sound Types: F, G, H, J, L, P, Q, S, W

Dimensions (mm) ALARM Wring Diagram TERMINALS PROVIDED

| NO4, BC-24, B | Wiring I | | m TERM 120, 6C-120, | MINALS I |
|---------------|----------|-------|------------------------|----------|
| MODE (BY | H | BIYAS | hovac " | |
| 10 | 1 | | -75 | 1 |
| Seriosal | 8: | | Date delate | 福: |

BA/BC Compact Panel Mount Alarm—

The BA/BC Series, dust and waterproof design (IP-54) allows trouble-free use in harsh environments.



80mm square

- IP Rating: IP-65.
- **BA** has 4 distinctive alert alarms, **BC** has 2 melodies and 2 chimes.
- Integral volume control.
- NPN open collector transistor compatible, PNP compatible by special order only.
- Utilizes a mylar cone speaker for dust resistance.

| MODEL | RATED VOLTAGE | POWER CONSUMPTION | VOLUME |
|---------|------------------|-------------------|----------------|
| BA-24K | 24V DC | 5W | Max. 85dB/m |
| BA-120K | 120V AC | 4.5W | Max. 83dB/m |
| BC-24L | 24V DC | 5W | Max: 83dB/m |
| BC-120L | 120V DC | 4.5W | Max. 83dB/m |

NOTE: See Page 45 for the Sound Type Selection Chart.





105 dB/m Drip Proof Open-Collector



PATLITE



RT Series Alarm with Rotating Light—

The RT Series is a large horn and rotating light combination for increased plant floor coverage.

Alarm with Rotating Light

RT-KA

Alarm

Comes with 8 alarm sounds

RT-L

Chime: Comes with 6 melodies and 2 chimes Choose from Sound Types: F, Q, S

RT-VS

Voice Synthesizer
Can replay 4 messages with 64 sec.
of total program time

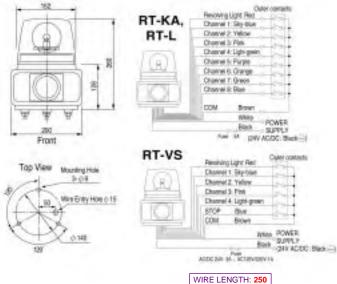
| TYPE OF MODEL | MODEL | RATED VOLTAGE | BULB | - | VOLUME | HEIGHT |
|---------------|----------|---------------|------------|------|---------|--------|
| MUDEL | | VULTAGE | (G18BA155) | 740. | 11111 | 1 |
| Voice | RT-24VS | 24V AC/DC | 24V20W | 6 | Mas. | 2.0kg |
| Synthesizer | RT-120VS | 120V AC | 12V15W | 5 | 100dB/m | 2.3kg |
| Chime | RT-24L | 24V AC/DC | 24V20W | 6 | .Max. | 2.0%g |
| Phone | FIT-120L | 120V.AC | 12V15W | 5 | 105d5/m | 2.3kg |
| Alarm | RT-24KA | 24V AC/DC | 24V20W | 6 | Max. | 2.0kg |
| Sound | FT-120KA | 120V AC | 12V15W | 5 | 105dB/m | 2.3kg |





Dimensions (mm)

Wiring Diagram



NOTE: See Page 45 for the Sound Type Selection Chart.

ø162mm Dome

- Colors available: red, yellow, green, and blue.
- IP Rating: IP-23.
- Adjustable volume control: Max. 105dB/m* (*Max. 100dB/m for RT-VS).
- Lenses are made of acrylic resin.
- NPN open collector transistor compatible.
- RT-VS requires message programming from the command library (free) or custom messages (optional).
- Clear, distortion-free playback.
- Eight Outputs: RT-L & RT-K.
- Four Outputs: RT-VS.
- Optional mounting bracket: SZ-008.
- 220V version is available by special order only.
- IP-54 rated version by special order only.

PATLITE LGEH

Horn/Signal Tower

LGEH-FKA

Alarm
Comes with 8 alarm sounds

LGEH-FL


Chime: Comes with 6 melodies and 2 chimes Choose from Sound Types: F, Q, S

LGEH-FM

Melody: Comes with 8 melodies Choose from Sound Types: G, H, P

LGEH-FV

Voice Synthesizer Can replay 4 messages with 64 sec. of total program time



NOTE: See Page 45 for the Sound Type Selection Chart.

LGEH Series Indicating Light w/Horn —

The LGEH Series is a large horn and signal tower combination that supplies greater sound and visibility.



- Colors available: red, yellow, green, blue, clear.
- IP Rating: IP-53.
- Stacking: 1 to 4 lights.
- LED light is effectively diffused to create a full and brilliant color with a triple reflection system.
- Large diameter signal tower is visible from great distances (lens dimension is 100mm x 50mm).
- Lenses are made of heat & shock resistant polycarbonate resin.
- LSI digital voice synthesizer assures continuous high quality sound reproduction for the life of the system.
- Maximum output level of 102dB/m with an adjustable volume.
- Auxiliary output allows connection to an external amplifier.
- 220V version is only available by special order.

| TYPE OF MODEL | MODEL | RATED VOLTAGE | CONSUMPTION |
|------------------|-----------|------------------|-------------|
| | LGEH-102F | 24V AC/DC | 2W |
| LIGHT | LGEH-112F | 120V AC | 3W |
| | LGEH-120F | 220V AC | 794 |
| | LGEH-202F | 24V AC/DC | 4W |
| LIGHTS | LGEH-212F | 120V AC | 600 |
| Comino | LGEH-220F | 220V AC | Div |
| - | LGEH-302F | 24V AC/DC | 6W |
| LIGHTS | LGEH-912F | 120V AC | 989 |
| Liurita | LGEH-320F | 220V AC | 244 |
| 4 | LGEH-402F | 24V AC/DC | BW |
| LIGHTS | LGEH-412F | 120V AC | 12W |
| | LGEH-420F | 220V AC | 1211 |





90 dB/m Drip Proof Open-Collector



PATLITE



KJT Series Alarm with Rotating Light—

The KJT Series combines highly visible multi-stack rotating lights with sound. Gives doubly effective warning signals.

Alarm with Rotating Light

KJT-KA

Alarm Eight

KJT-L

Chime Phone Choose from Sound Types: F, Q, S

| TYPE OF | MODEL STACKED LIGHT BATED | | BATED | BULB | | VOLUME | | |
|----------|---------------------------|---------|-----------|--------|---------------|----------|------|----------|
| MODEL. | MODEL | TUGHT | 2 LIGHT | SUGHT | VOLTAGE | GREATES | No. | VUCUME |
| Chime | KJT-L | 102 | 505 | 302 | 24V ACIDO | 24V10W | 10 | Max. |
| Phone | 10010 | 112 | 212 | 312 | 120V AC | 12V5W | 11 | 90dB/m |
| Alaem | Alaem KJT-KA | 102 | 505 | 302 | SAN YOUG | 24V10W | 10 | Max. |
| Eight | P21-PU | 112 | 212 | 312 | 120V AC | 12V5W | 11 | 90dB/m |
| Note: 10 | DOV AC. 2 | 220V AC | versions | avalab | le by special | grater. | | |
| | | HATE | ED VOL | TAGE | + LIGHT | 2 LIGH | IT : | LIGHT |
| | | | BALL BOOK | 250 | 4 5000 | 45 79414 | | Vi. Cham |

| 2,000 | July 3. Plant July 2. Change July 2. Change July 1. Gloon Channel 1. Sky take Channel 2. Pink Channel 3. Pink Channel 3. Pink Channel 5. Hyppe Channel 6. Light-green Channel 8. Gray |
|--------------|---|
| | Change # Bue Con- |
| AIAE | White POWER Black Supply Black Supply Fine M |
| Heuring Hole | WIRE LENGTH: Power Wire: 270 Signal Wire: 380 |

NOTE: See Page 45 for the Sound Type Selection Chart.



₫116mm

- Colors available: red, yellow, green, and blue.
- IP Rating: IP-23.
- Integral alarm control.
- Each alarm and each light in the tower can be operated separately or together.
- Lenses are made of acrylic resin.
- NPN open collector transistor compatible.
- KJT-KA has 8 distinctive alert sounds.
- KJT-L has 6 melodies and 2 chime sounds.
- Optional mounting bracket: SZ-008.

Sound List Selection Charts / Audible Products

PATLITE offers a variety of audible products with: ALARMS (such as KA or KD), MELODIES/CHIMES (such as LF or LQ) and MELODIES (such as MG or MH). For ordering, choose the Product and the Alarm type in the tables below. **(Example: EMB H-Type)**

| Model Ch | ESB | ЕТВ |
|-------------|----------------------|---------|
| 1 | Stutter (1 sound) | Stutter |
| 2 | | Chime |
| 3 | | Веер |
| 4 | | Yelp |

| Model | В | Α | |
|-------|---------|----------------------|--|
| Ch | KA-Type | KD-Type | |
| 1 | Веер | Rapid Hi-Lo | |
| 2 | Stutter | Molody Chime | |
| 3 | Bell | Synthesized Piano | |
| 4 | Yelp | Synthesized Bell | |

| Model | BT / EW / EWS / LGEH-F | | | | | | | | | |
|-------|------------------------|----------------------------------|------------------------------|----------------------|-------------------------------|-----------------------------------|-----------------------------------|--|--|--|
| Ch | KA-Type | LF-Type | LQ-Type | LS-Type | MG-Type | MH-Type | MP-Type | | | |
| 1 | Веер | Fur Else | Mary Had a Little Lamb | Amaryllis | Runner | Happy Birthday | She Wore a Yellow Ribbon | | | |
| 2 | Stutter | Maiden's Prayer | Camptown Races | Symphony No. 40 | I Want to Take Care of You | Mickey Mouse Club March | My Darling Clementine | | | |
| 3 | Bell | Minuet | Cuckoo | Silent Lakeside | Listening to Ofivia | It's a Small World | The Yellow Rose of Texas | | | |
| 4 | Yelp | Annie Laurie | Blacksmith In the Village | Mountain Musician | September | Forest Bear | Yankee Doodle | | | |
| 5 | Rapid Hi-Lo | London Bridge is Falling Down | On the Avignon Bridge | Romance De Amour | Saturday Lovers | Cha Cha Toy | When the Saints Go Marching In | | | |
| 6 | Melody Chime | Holdiridia | Ob-La-Di, Ob-La-Da | Petrouchka | Autumn | Is There a Kid Like This? | Londonderry Air | | | |
| 7 | Synthesized Piano | | Chime | | Surf Heaven, Ski Heaven | Schubert's Lullaby | Havah Nagilah | | | |
| 8 | Synthesized Bell | | Call Sign | | Color / White Blend | Rudolf the Red- Nosed Reindeer | Jamaica Farewell | | | |

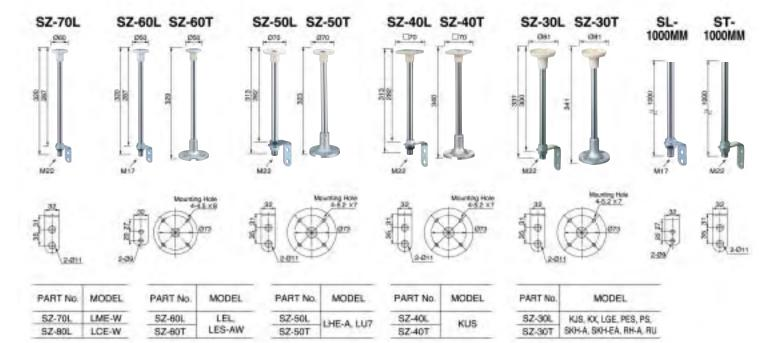
| Model | EB / KJT / RT | | | | | |
|-------|-------------------|-------------------------------|---------------------------|-------------------|--|--|
| Ch | KA-Type | LF-Type | LQ-Type | LS-Type | | |
| 1 | Веер | Fur Elise | Mary Had a Little Lamb | Amaryllis | | |
| 2 | Stutter | Maiden's Prayer | Camptown Races | Symphony No. 40 | | |
| 3 | Bell | Minuet | Cuckoo | Silent Lakeside | | |
| 4 | Yelp | Annie Laurie | Blacksmith in the Village | Mountain Musician | | |
| 5 | Rapid Hi-Lo | London Bridge is Falling Down | On the Avignon Bridge | Romance De Amour | | |
| 6 | Melody Chime | Holdridia | Ob-La-Di, Ob-La-Da | Petrouchka | | |
| 7 | Synthesized Piano | Chime | | | | |
| 8 | Synthesized Bell | | Call Sign | | | |

| Model | BC | | | | | | | | |
|-------|--------------------|---------------------|-----------------|------------------------------|----------------------------------|----------------------|---------------------------|--------------------|--------------------------|
| Ch | LF-Type | LG-Type | LH-Type | LJ-Type | LL-Type | LP-Type | LQ-Type | LS-Type | LW-Type |
| 1 | Fur Elise | Bomance De Amour | Minuet | Cuckoo | London Bridge is Falling Down | Silent Lakeside | Mary Had a Little Lamb | Amarylis | On the Avignon Bridge |
| 2 | Maiden's Prayer | Petrouchka | Annie Laurie | Blacksmith in the Village | Holdiridia | Mountain Musician | Camptown Races | Symphony No. 40 | Ob-La-Di, Ob-La-Da |
| 3 | Chime | | | | | | | | |
| 4 | Call Sign | | | | | | | | |

| Model | EMB | | | | | |
|-------|----------------------------|-------------------------------|--------------------------------|--|--|--|
| Ch | G-Type | H-Type | P-Type | | | |
| 1 | Runner | Happy Birthday | She Wore a Yellow Ribbon | | | |
| 2 | I Want to Take Care of You | Mickey Mouse Club March | My Darling Clementine | | | |
| 3 | Listening to Olivia | It's a Small World | The Yellow Rose of Texas | | | |
| 4 | September | Forest Bear | Yankee Doodle | | | |
| 5 | Saturday Lovers | Cha Cha Toy | When the Saints Go Marching In | | | |
| 6 | Autumn | Is There a Kid Like This? | Londonderry Air | | | |
| 7 | Surf Heaven, Ski Heaven | Schubert's Lullaby | Havah Nagilah | | | |
| 8 | Color / White Blend | Rudolf the Red-Nosed Reindeer | Jamaica Farewell | | | |

Optional Parts

Mounting Poles & Brackets (mm)



Mounting Brackets (mm)







Rubber Gaskets (mm) SZ-200 SZ-200A SZ-210 MODEL PRODUCT SZ-200A KX-T, RHB-A, SKH-EA SZ-210 PES, PS, PSF, RU

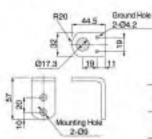


| © E | SZ-020 SZ-021 | (22mm) (17mm) | |
|-------|------------------|------------------|--|
| 8 8 8 | | THE SAN | |

| MODEL | PRODUCT | | |
|------------------|------------------------------------|--|--|
| SZ-010, 016, 017 | LME, LME-L, RUP, SE-T, ST, STPB | | |
| SZ-011 | LCE, LE-P, LES-A | | |
| SZ-020 | LME | | |
| SZ-021 | LCE, LE-P, LES-A | | |
| SZ-903 | LCE, LE-P, LES-A, ME, MEL, MES, MT | | |
| SZ-904 | LME-L, RUP, SE-T, ST, STPB | | |

Mounting Brackets (mm)



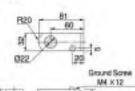




(Pole is not included)

| MODEL | PRODUCT |
|--------|------------------|
| SZ-012 | LCE, LE-P, LES-A |



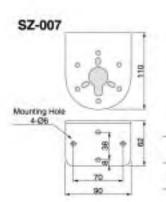


Mounting Hole 2-011



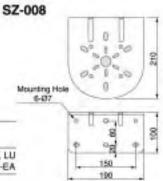
(Pole is not included)

| MODEL | PRODUCT |
|--------|---|
| SZ-013 | LME-L, ME, MEL, MES, MT, RUP, SE-T, ST, STPB |





| MODEL | PRODUCT | | | | |
|-------|---|--|--|--|--|
| | KJS, KUS, KX, LGE, LHE-A, LME, LU PES, PS, RH-A, RU, SKH-A, SKH-EA | | | | |





| MODEL | PRODUCT |
|--------|-----------------|
| SZ-008 | KJ, KJT, KP, RT |

Replacement Bulbs

| TYPE | BULB No. | WATTAGE | PART No. |
|--------------|----------|----------|----------|
| ~ | 5 | 12V15W | LMP-0071 |
| (H) | 6 | 24V20W | LMP-0072 |
| G18/BA15S | 9 | 12V10W | LMP-0099 |
| - | 10 | 24V10W | LMP-0100 |
| 7.7 | - 11 | 12V5W | LMP-0093 |
| | 7 | 12V10W | LMP-0097 |
| | 8 | 12V5W | LMP-0091 |
| | 12 | 30V10W | LMP-0098 |
| (*) | 13 | 24V5W | LMP-0060 |
| T20/E12 | 14 | 110V10W | LMP-0094 |
| T | 15 | 140V10W | LMP-0086 |
| 8 | 16 | 140V5W | LMP-0061 |
| | 17 | 110V15W | LMP-0119 |
| | 18 | 220V15W | LMP-0120 |
| 222 | 19 | 240V10W | LMP-0053 |
| (A) G14/BA9S | 20 | 12V6W | LMP-0116 |
| · CIWONSO | 21 | 24V6W | LMP-0117 |
| | 22 | 140V3W | LMP-0121 |
| 0 | 23 | 140V5W | LMP-0125 |
| 8 T10/E10 | 24 | 110V5W | LMP-0110 |
| FINE | 26 | 240V5W | LMP-0112 |
| 8 | 27 | 12V0.11A | LMP-0113 |
| | 28 | 24V0,11A | LMP-0108 |
| (na) | 39 | 28V11W | LMP-0228 |
| T20/BA15D | 40 | 110V12W | LMP-0211 |
| a | 41 | 250V11W | LMP-0225 |
| | 49 | 140V13W | LMP-0214 |

| TYPE | BULB No. | WATTAGE | PART No. |
|------------|----------|---------|----------|
| T20/BA15D | 50 | 28V20W | LMP-0328 |
| | 52 | 140V20W | LMP-0314 |
| | 53 | 250V20W | LMP-0325 |
| RP35/BA15S | 56 | 12V35W | LMP-0004 |
| | 57 | 24V35W | LMP-0005 |
| RP35/BA15D | 60 | 120V40W | LMP-0092 |
| | 61 | 240V30W | LMP-0062 |
| | 62 | 48V35W | LMP-0008 |
| | 63 | 220V30W | LMP-0007 |
| T10/BA15S | 70 | 12V55W | LMP-0079 |
| | 71 | 24V70W | LMP-0080 |

LED-Lamps

| TYPE | | COLOR | VOLTAGE | PART NO. |
|-------|---------|--------|---------|----------|
| 27 | ST/STPB | RED | 24V | DE24E-R |
| CS CS | | YELLOW | 24V | DE24E-Y |
| | | GREEN | 24V | DE24E-G |
| | | BLUE | 24V | DE24E-B |
| 1.0 | E12 | CLEAR | 24V | DE24E-C |
| 77 | LGSM | RED | 24V | DE24D-R |
| | | YELLOW | 24V | DE24D-Y |
| | | GREEN | 24V | DE24D-G |
| | | BLUE | 24V | DE24D-B |
| | BA15D | CLEAR | 24V | DE24D-C |



Manufacturing Plant, Japan



Head Office, Japan



Technical Center, Japan



PATLITE (U.S.A.) Corp., California



PATLITE (U.S.A.) Corp., Illinois

PATLITE (U.S.A.) Corporation:

Website: www.patlite.com E-mail: sales@patlite.com

3860 Del Amo Blvd., Suite 401, Torrance, CA 90503

Tel: (310) 214-3222 • Fax: (310) 214-9999

500 East Remington Rd., Suite 107, Schaumburg, IL 60173

Tel: (847) 781-6999 • Fax: (847) 781-6996

PATLITE Corporation (Japan):

Website: www.patlite.co.jp/int/ 2-58 Wakabayashi-cho, Yao-Shi, Osaka 581-0038 Japan Tel: (81) 729-48-3211 • Fax: (81) 729-48-5533

Specifications are subject to change without notice.

ISO14001 / ISO9001 Certified

(PATLITE Corporation - Head Office / Sanda Plant / Techno Center)





